

# Yearly Results 2009-2010



# Contents

### Sections

Fall Results Summary	3
WINTER RESULTS SUMMARY	6
Spring Results Summary	7
BASEBALL	9
BASKETBALL	14
CROSS COUNTRY	24
Drill	29
Football	31
Golf	36
Soccer	45
Softball	53
Swimming	57
Tennis	60
TRACK AND FIELD	62
Volleyball	67
Wrestling	72

CLICK ON A SPORT OR PAGE NUMBER TO GO DIRECTLY TO THE LISTED PAGE



# MOUNTAIN AMERICA CREDIT UNION



### **Fall Results Summary**

#### 2009-2010 UHSAA FALL RESULTS

#### BASEBALL

1A1st PlacePanguitch2nd PlacePiute

#### **BOYS CROSS COUNTRY**

### 1A

1st Place	Piute
2nd Place	St. Joseph
3rd Place	Monticello
4th Place	Wasatch Academy
5th Place	Valley
6th Place	Milford

Enterprise

San Juan

Millard

Kanab

Rowland Hall

Grand County

#### 2A

1st Place 2nd Place 3rd Place 4th Place 5th Place 6th Place

#### 3A

1st Place	Cedar
2nd Place	Park City
3rd Place	Canyon View
4th Place	Bear River
5th Place	Judge Memorial
6th Place	Hurricane

#### 4A

1st Place	Mountain View
2nd Place	Timpanogos
3rd Place	Pine View
4th Place	Orem
5th Place	Ogden
6th Place	Box Elder

#### 5A

1st Place	American Fork
2nd Place	Pleasant Grove
3rd Place	Davis
4th Place	Hillcrest
5th Place	Weber
6 <sup>th</sup> Place	Bingham

#### **GIRLS CROSS COUNTRY**

St. Joseph

Monticello

Panguitch

Altamont

Wayne

Rich

1A 1st Place 2nd Place 3rd Place 4th Place 5th Place 6th Place

#### 2A 1st Place

1st PlaceSan Juan2nd PlaceParowan3rd PlaceNorth Summit4th PlaceKanab5th PlaceNorth Sevier6th PlaceSouth Summit

#### 3A 1st Place

1st PlacePark City2nd PlaceNorth Sanpete3rd PlaceCedar4th PlaceCanyon View5th PlaceBear River6th PlaceJudge Memorial

#### 4A

1st Place 2nd Place 3rd Place 4th Place 5th Place 6th Place Mountain View Ogden Timpanogos Mountain Crest Salem Hills Orem

#### 5A

1st PlaceAmerican Fork2nd PlaceDavis3rd PlaceSyracuse4th PlaceBingham5th PlaceAlta6th PlaceSkyline

#### GIRLS SOCCER

1A/2A 1st Place 2nd Place

Waterford St. Joseph

#### 3A

1st Place 2nd Place

Juan Diego Morgan



### **Fall Results Summary**

#### GIRLS SOCCER CONT.

Alta

Davis

Rowland Hall

South Summit

Waterford

Grand

Beaver

Park City

Carbon

Desert Hills

Juan Diego

Judge Memorial

1	٨
4	A

1st PlaceTimpanogos2nd PlaceBonneville

#### 5A

1st Place 2nd Place

#### **BOYS GOLF**

#### 2A 1st Place

2nd Place 3rd Place 4th Place 5th Place

#### 3A

1st Place 2nd Place 3rd Place 4th Place 5th Place

#### 4A

1st Place	Dixie
2nd Place	Bonneville
3rd Place	East
4th Place	Orem
5th Place	Tooele

#### 5A

1st Place	Syracuse
2nd Place	Lone Peak
3rd Place	Fremont
4th Place	Cottonwood
5th Place	Layton

#### GIRLS TENNIS

1A-2A	
1st Place	Waterford
2nd Place	Rowland Hall
3rd Place	St. Joseph
4th Place	Wasatch Academy
5th Place	San Juan
6th Place	Grand
6 <sup>th</sup> Place	Parowan

#### 3A

1st Place	
2nd Place	
3rd Place	
4th Place	

Desert Hills Judge Memorial Park City Morgan

#### GIRLS TENNIS CONT.

5th Place	Juan Diego
6th Place	Bear River
6th Place	Ben Lomond

Orem

East

Bountiful

Sky View

Woods Cross

Springville

#### 4A

1st Place 2nd Place 3rd Place 4th Place 5th Place 6th Place

5A

1st PlaceSkyline2nd PlaceCottonwood3rd PlaceLone Peak4th PlaceAlta5th PlaceWeber6th PlaceDavis

#### VOLLEYBALL

1 A1st PlacePanguitch2nd PlacePiute3rd PlaceRich4th PlaceAltamont5th PlaceMonticello6th PlaceDuchesne

#### 2A

1st Place 2nd Place 3rd Place 4th Place 5th Place 6th Place

#### 3A

1st Place 2nd Place 3rd Place 4th Place 5th Place 6th Place North Sanpete Morgan Richfield Delta Hurricane

Judge Memorial

Layton Christian

South Summit

Grand

Beaver

Waterford

South Sevier

#### 4A

1st Place 2nd Place 3rd Place 4th Place 5th Place 6th Place Snow Canyon Dixie Spanish Fork Highland Mountain View Olympus



### **Fall Results Summary**

### <u>VOLLEYBALL CONT.</u> 5A

1st Place	Pleasant Grove
2nd Place	Lone Peak
3rd Place	Bingham
4th Place	Brighton
5th Place	Davis
6th Place	Taylorsville

#### **FOOTBALL**

IA	
1st Place	Rich
2nd Place	Duchesne

#### 2A

San Juan		
South Summit		

#### 3A

1st Place	Juan Diego		
2nd Place	Hurricane		

#### 4A

1st Place	Timpview		
2nd Place	Springville		

#### 5A

1st Place 2nd Place Bingham Davis



### Winter Results Summary

#### 2009-2010 WINTER RESULTS

#### **BOYS BASKETBALL**

Bryce Valley

Wasatch

Alta

Davis

Beaver

Enterprise

Richfield

Springville

Syracuse

Pleasant Grove

Timpanogos

Union

Judge Memorial

#### 1A 1<sup>st</sup> Place

2<sup>nd</sup> Place Piute 2A 1<sup>st</sup> Place South Summit 2<sup>nd</sup> Place Waterford

#### 3A

1<sup>st</sup> Place 2<sup>nd</sup> Place

#### 4A

1<sup>st</sup> Place 2<sup>nd</sup> Place Timpview Mountain Crest

#### 5A

1<sup>st</sup> Place 2<sup>nd</sup> Place

#### **GIRLS BASKETBALL**

**1**A 1<sup>st</sup> Place 2<sup>nd</sup> Place

Piute Duchesne

#### 2A 1<sup>st</sup> Place

2<sup>nd</sup> Place

#### 3A

1<sup>st</sup> Place 2<sup>nd</sup> Place

#### **4**A

1<sup>st</sup> Place 2<sup>nd</sup> Place

#### 5A

1<sup>st</sup> Place 2<sup>nd</sup> Place

#### DRILL TEAM

#### **1**A

1<sup>st</sup> Place 2<sup>nd</sup> Place Duchesne Piute 3<sup>rd</sup> Place Tabiona 4<sup>th</sup> Place Altamont 5<sup>th</sup> Place St. Joseph

#### 2A

1<sup>st</sup> Place South Sevier 2<sup>nd</sup> Place Millard 3<sup>rd</sup> Place Kanab

### $\frac{\mathbf{DR}}{4^{\text{th}}}$

5<sup>th</sup> Place

DRILL TEAM	(cont)
4 <sup>th</sup> Place	North Summit
5 <sup>th</sup> Place	
5 Place	South Summit
• •	
3A	
1 <sup>st</sup> Place	Cedar City
2 <sup>nd</sup> Place	Canyon View
3 <sup>rd</sup> Place	Bear River
4 <sup>th</sup> Place	Wasatch
5 <sup>th</sup> Place	Emery
	Linery
4A	
1 <sup>st</sup> Place	Danielfel
I Place	Bountiful
2 <sup>nd</sup> Place	Bonneville
3 <sup>rd</sup> Place	Dixie
4 <sup>th</sup> Place	Mountain Crest
5 <sup>th</sup> Place	Logan
5A	
1 <sup>st</sup> Place	Bingham
2 <sup>nd</sup> Place	Hillcrest
3 <sup>rd</sup> Place	Lone Peak
4 <sup>th</sup> Place	
4 Place	Brighton
5 <sup>th</sup> Place	Hunter
DOVGOUDO	
BOYS SWIM	MING
3A	
1 <sup>st</sup> Place	Park City
2 <sup>nd</sup> Place	Wasatch
3 <sup>rd</sup> Place	Juan Diego
4 <sup>th</sup> Place	Judge Memorial
5 <sup>th</sup> Place	Desert Hills
6 <sup>th</sup> Place	Cedar City
0 Flace	Cedal City
4.4	
4A	
1 <sup>st</sup> Place	Mountain Crest
2 <sup>nd</sup> Place	Springville
2 <sup>nd</sup> Place	Box Elder
4 <sup>th</sup> Place	Lehi
5 <sup>th</sup> Place	Snow Canyon
6 <sup>th</sup> Place	Tooele
5A	
1 <sup>st</sup> Place	Brighton
2 <sup>nd</sup> Place	American Fork
2 <sup>nd</sup> Place	Bingham
2 Place	
4 <sup>th</sup> Place	Skyline
5 <sup>th</sup> Place	Hunter
6 <sup>th</sup> Place	Alta
OIDL C ONTRA	
GIRLS SWIM	MING
3A	
1 <sup>st</sup> Place	Judge Memorial
2 <sup>nd</sup> Place	Park City
3 <sup>rd</sup> Place	Wasatch
4 <sup>th</sup> Place	Desert Hills
eth Dlass	

### GIRLS SWIMMING (cont.)

6th Place Juan Diego

#### **4**A

1<sup>st</sup> Place Logan 2<sup>nd</sup> Place Olympus 3<sup>rd</sup> Place Timpview 4<sup>th</sup> Place 5<sup>th</sup> Place 6<sup>th</sup> Place

#### 5A

1<sup>st</sup> Place 2<sup>nd</sup> Place 3<sup>rd</sup> Place 4<sup>th</sup> Place 5<sup>th</sup> Place 6<sup>th</sup> Place

#### Springville Sky View East Brighton

Alta Lone Peak

#### Skyline Bingham Amer. Fork

#### WRESTLING 1A

1<sup>st</sup> Place Altamont 2<sup>nd</sup> Place 3<sup>rd</sup> Place Monticello Rich 3<sup>rd</sup> Place Duchesne 5<sup>th</sup> Place Milford 6<sup>th</sup> Place Wayne

Millard

Beaver

Delta

Wasatch

Morgan

Carbon

Payson

Uintah

Springville

Box Elder

Mountain Crest

Maple Mountain

Hurricane

Canyon View

South Summit

North Sevier

South Sevier

Enterprise

#### 2A

1<sup>st</sup> Place 2<sup>nd</sup> Place 3<sup>rd</sup> Place 4<sup>th</sup> Place 5<sup>th</sup> Place 6<sup>th</sup> Place

#### **3**A

1<sup>st</sup> Place 2<sup>nd</sup> Place  $3^{rd}$  Place  $4^{th}$  Place 5<sup>th</sup> Place 5<sup>th</sup> Place

#### 4A

1<sup>st</sup> Place 2<sup>nd</sup> Place 3<sup>rd</sup> Place 4<sup>th</sup> Place 5<sup>th</sup> Place 6<sup>th</sup> Place

#### 5A

1<sup>st</sup> Place Viewmont 2<sup>nd</sup> Place Pleasant Grove 3<sup>rd</sup> Place Bingham 4<sup>th</sup> Place Weber 5<sup>th</sup> Place Layton 6<sup>th</sup> Place West Jordan



Cedar City

# **Spring Results Summary**

#### 2009-2010 UHSAA SPRING RESULTS

#### BASEBALL

2A 1st Place San Juan 2<sup>nd</sup> Place Parowan

3A

1<sup>st</sup> Place Juan Diego 2<sup>nd</sup> Place Canyon View

**4**A

1<sup>st</sup> Place Spanish Fork 2<sup>nd</sup> Place Springville

5A

1<sup>st</sup> Place Lone Peak 2<sup>nd</sup> Place Cottonwood

#### **BOYS GOLF**

**1A** 1<sup>st</sup> Place 2<sup>nd</sup> Place 3<sup>rd</sup> Place Milford Inter. Christian St. Joseph 4<sup>th</sup> Place Rich 5<sup>th</sup> Place Duchesne 6<sup>th</sup> Place Panguitch

#### **BOYS SOCCER**

2A 1<sup>st</sup> Place Waterford 2<sup>nd</sup> Place Grand County

3A

1st Place Judge Memorial 2<sup>nd</sup> Place Wasatch

**4**A

5A

1<sup>st</sup> Place I ehi 2<sup>nd</sup> Place Bonneville

1<sup>st</sup> Place Davis 2<sup>nd</sup> Place Fremont

#### SOFTBALL

2A 1<sup>st</sup> Place 2<sup>nd</sup> Place Grand County South Summit

1<sup>st</sup> Place Bear River 2<sup>nd</sup> Place North Sanpete

Tooele

Bingham

Roy

Spanish Fork

4A

3A

1<sup>st</sup> Place 2<sup>nd</sup> Place

5A 1<sup>st</sup> Place 2<sup>nd</sup> Place **BOYS TENNIS** 

#### 1A-2A

1<sup>st</sup> Place 2<sup>nd</sup> Place 3<sup>rd</sup> Place 4th Place 5<sup>th</sup> Place 6<sup>th</sup> Place 6<sup>th</sup> Place

3A 1<sup>st</sup> Place

2<sup>nd</sup> Place 3<sup>rd</sup> Place 4<sup>th</sup> Place 4<sup>th</sup> Place 6<sup>th</sup> Place

**4**A 1<sup>st</sup> Place 2<sup>nd</sup> Place 3<sup>rd</sup> Place

4<sup>th</sup> Place

4<sup>th</sup> Place

6th Place

1<sup>st</sup> Place

2<sup>nd</sup> Place

3rd Place

4<sup>th</sup> Place

4<sup>th</sup> Place

6<sup>th</sup> Place

5A

Brighton Lone Peak Skyline Bingham Davis

#### **BOYS TRACK**

**1**A 1<sup>st</sup> Place 2<sup>nd</sup> Place 3<sup>rd</sup> Place 3<sup>rd</sup> Place 5<sup>th</sup> Place

Duchesne Milford Panguitch Piute

2A

1<sup>st</sup> Place 2<sup>nd</sup> Place 3<sup>rd</sup> Place

6<sup>th</sup> Place

4<sup>th</sup> Place 5<sup>th</sup> Place 6<sup>th</sup> Place

3A

1st Place 2<sup>nd</sup> Place 3<sup>rd</sup> Place 4<sup>th</sup> Place 5<sup>th</sup> Place 6<sup>th</sup> Place

Rowland Hall Parowan Waterford Wasatch Acad. San Juan South Sevier Grand County

Desert Hills Juan Diego Park City Hurricane Bear River Judge Memorial

- Highland Timpview Bountiful Lehi Woods Cross Mountain View
- Pleasant Grove

Rich Wasatch Acad.

Parowan N. Summit San Juan S. Sevier Grand Kanab

Hurricane Cedar Judge Memorial Canyon Desert Hills Delta

#### **BOYS TRACK** (CONT.) **4**A

Orem

Box Elder

Timpview

Bountiful

Maple Mountain

1<sup>st</sup> Place 2<sup>nd</sup> Place 3<sup>rd</sup> Place 4<sup>th</sup> Place 5th Place 6<sup>th</sup> Place

5A

**1A** 

1<sup>st</sup> Place 2<sup>nd</sup> Place 3<sup>rd</sup> Place 4<sup>th</sup> Place 5<sup>th</sup> Place 6<sup>th</sup> Place

Sky View Riverton Davis Pleasant Grove Syracuse American Fork

Copper Hills

#### **GIRLS TRACK**

1<sup>st</sup> Place St. Joseph 2<sup>nd</sup> Place Duchesne 3<sup>rd</sup> Place Piute 4<sup>th</sup> Place Monticello 5<sup>th</sup> Place Panguitch 6<sup>th</sup> Place Rich

2A 1<sup>st</sup> Place

North Summit 2<sup>nd</sup> Place Parowan 3<sup>rd</sup> Place San Juan 4<sup>th</sup> Place Enterprise 5<sup>th</sup> Place North Sevier 6<sup>th</sup> Place Kanab

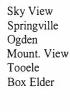
3A 1<sup>st</sup> Place 2<sup>nd</sup> Place 3<sup>rd</sup> Place 4<sup>th</sup> Place 5<sup>th</sup> Place 6<sup>th</sup> Place

**4**A 1<sup>st</sup> Place

2<sup>nd</sup> Place 3<sup>rd</sup> Place 4<sup>th</sup> Place 5<sup>th</sup> Place 6<sup>th</sup> Place

**5**A

1<sup>st</sup> Place 2<sup>nd</sup> Place 3<sup>rd</sup> Place 4<sup>th</sup> Place 5<sup>th</sup> Place 6<sup>th</sup> Place



Park City

Bear River

Hurricane

Morgan

Cedar

Delta

Riverton Davis Brighton Viewmont Svracuse Weber



# **Spring Results Summary**

### GIRLS GOLF 1A/2A

1 <sup>st</sup> Place	St. Joseph
2 <sup>nd</sup> Place	South Summit
3 <sup>rd</sup> Place	Christian Herit.
4 <sup>th</sup> Place	Grand
5 <sup>th</sup> Place	Beaver
6 <sup>th</sup> Place	Rowland Hall

#### 3A

1 <sup>st</sup> Place	Desert Hills
2 <sup>nd</sup> Place	Park City
3 <sup>rd</sup> Place	Carbon
4 <sup>th</sup> Place	Judge Memorial
5 <sup>th</sup> Place	Morgan
6 <sup>th</sup> Place	Bear River

#### **4**A

1 <sup>st</sup> Place	Ogden
2 <sup>nd</sup> Place	Spanish Fork
2 <sup>nd</sup> Place	Sky View
4 <sup>th</sup> Place	Bonneville
5 <sup>th</sup> Place	Snow Canyon
6 <sup>th</sup> Place	Dixie

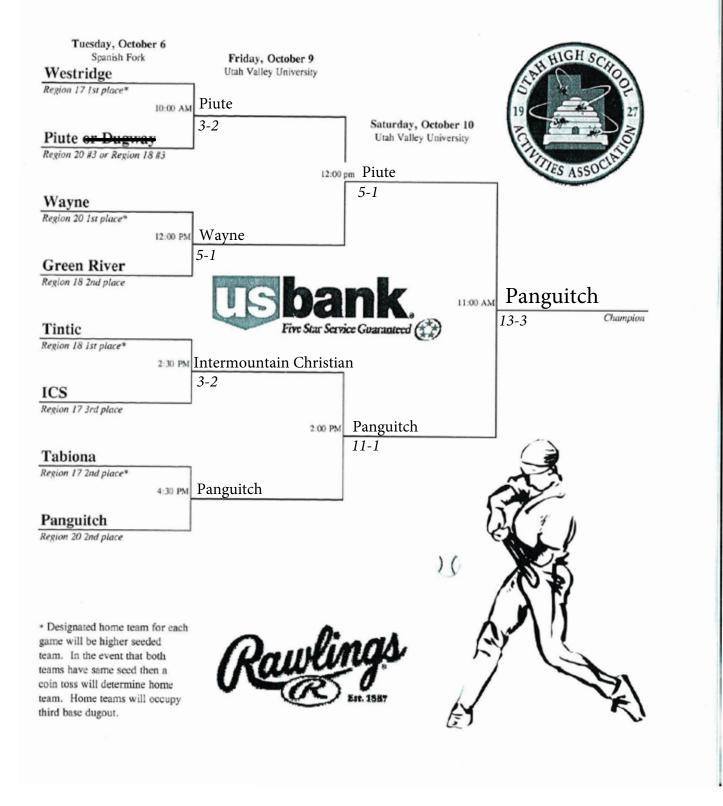
#### 5A

1 <sup>st</sup> Place	Bingham		
2 <sup>nd</sup> Place	Fremont		
3 <sup>rd</sup> Place	Skyline		
4 <sup>th</sup> Place	Brighton		
5 <sup>th</sup> Place	Layton		
6 <sup>th</sup> Place	Weber		



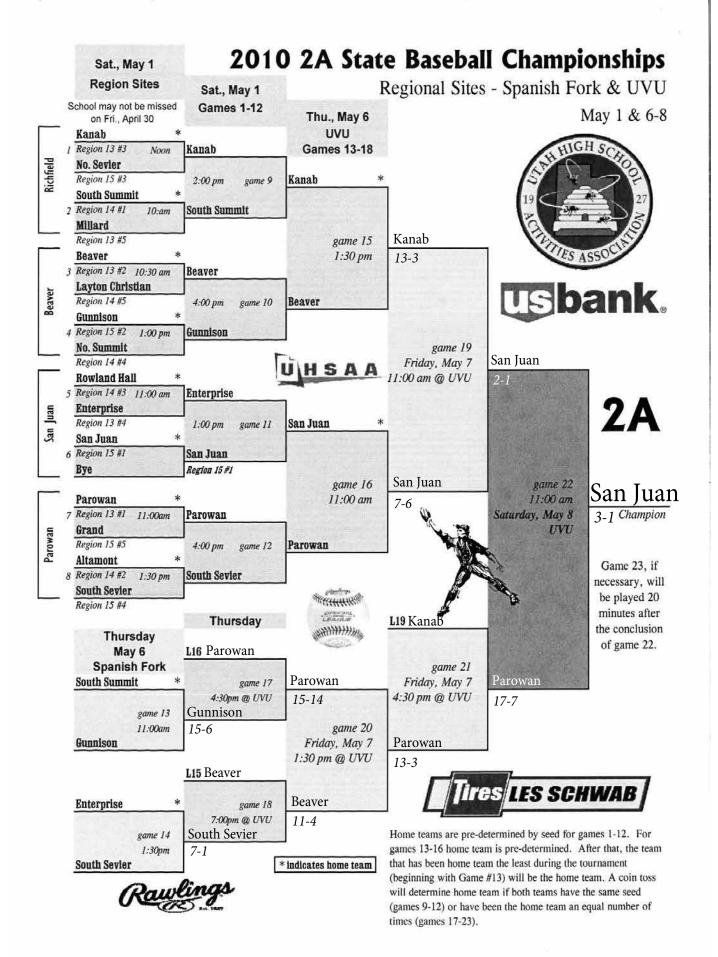
### Baseball - 1A (Fall)

### 2009 1A State Baseball Championships





### Baseball - 2A

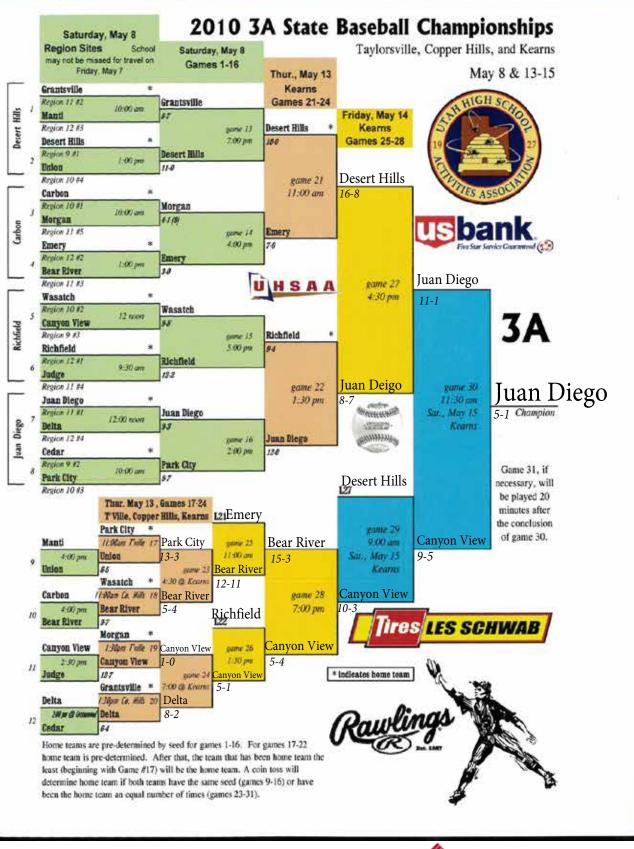




# Baseball - 3A

### 3A BOYS BASEBALL CHAMPIONSHIP 2010

### **3A BASEBALL TOURNAMENT BRACKET**



11

MOUNTAIN AMERICA

CREDIT UNION

### **Baseball - 4A**

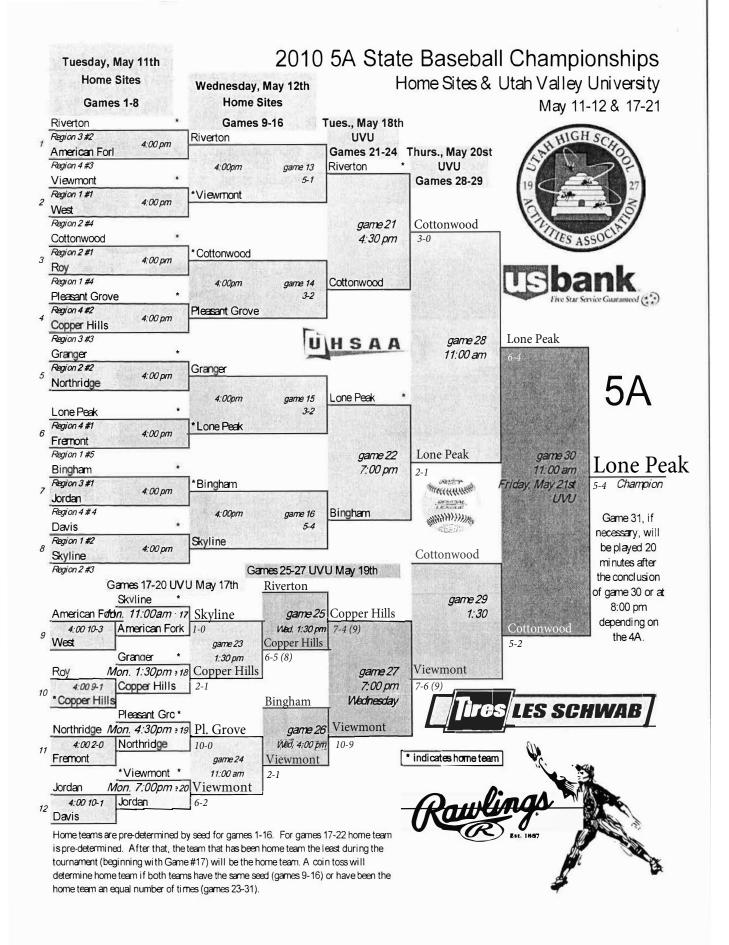
	Tuesday, May 11th Home Sites	Wednesday,	May 12th		e Basebal tes, Kearns HS	& Utah Valle	y University
	Games 1-8	Home S	Sites			May 11	-12 & 17-21
	Pine View *	Games	9-16	Tues., May 18th			
	Region 9#2 or 5#	PineView		Kearns HS		HIGH	SCHOOL
1	Salem Hills 4:00 pm	1	ALC: RESERVATION	Games 21-24	Thurs., May 20st	AH	10
	Region 8#2	4:00pm	game 13	Timpanogos *	UVU	SA	2
	Timpanogos *	<b>建制的的</b> 内容量的			Games 28-29	10	3
	Region 7 #1	*Timpanogos				19	
2	4:00 pm	Thipalogos	AND THE MED			2	
	Region 6 #4	_		game 21	Springville	and a state of the	No.
	Bonneville *			4:30 pm		TIES AS	SOCIA
	Region 5#1	* Coringville		4.30 pm	12-4	20 A	550
3	4:00 pm	*Springville	Server and a		eres a source	alexander and and	-
	Springville			Our in maile		TICha	nk
	Region 8 #3	4:00pm	game 14	Springville		UDNa	
,	Woods Cross *		12-10			Five Star Sc	rvice Guaranteed (**)
4	Region 6 #1 4:00 pm	Mtn. View					
	Mint. View	5	0	1: and			
	Region 7 #4		- IR	allenge	game 28	Spanish Fork	
	Mnt. Crest *			awling	4:30 pm	9-7 (9)	
5	Region 5 #2 4:00 pm	Olympus	_	Est. 1887			
5	Olympus 4.00 pm	2. · · · · · · · · · · · · · · · · · · ·	「「「「「「「」」	20			
	Region 6 #2	4:00pm	game 15	Snow Canyon *		States and the state	44
	Snow Canyon *		14-4				
	Region 9 #1	*Snow Canyon					
6	4:00 pm						
	Region 7 #3	-		game 22	Spanish Fork	game 30	
	Spanish Fork *			7:00 pm	8-6	1:30 pm	Spanish Fork
	Penion 8 #1	*Spanish Fork				Friday, May 21st	4-3 Champion
7	Box Elder 4:00 pm	operior on the	1. S. 1. H. O. D. C.		WHILL HALL HARD	INU	l'o enangion
	Region 5 #3 or 5 #4	4:00pm	game 16	Spanish Fork	LEAULIE	No. of the second	
	Lehi *	4.00pm	game 10 4-1	opanarion			
	Region 7#2	Reachury			Citien C	P The hard states	
8	IBD	Stansbury			Springville		Game 31, if
	Stansbury Region 6 #3				opringville	T THE REAL PROPERTY OF	
	•			Kearns HS May 19th			necessary, will
	Games 17-20 Kearns HS Ma	y i/m	Timpanogo			and the second second	be played at
	Stansburv *		A PARTY AND	Timerana	game 29	C. C	5:00 pm.
	*Salem Hillston. 11:00am 1		game 25	Timpanogos	7:00 pm	Springville	
9	4:00 Salem Hills	11-7	Wed. 1:30 p			Springville	
	Bountiful	garne 23	Salem Hill	S		13-1	
	Olympus *	1:30 pm	12-4				
	Bonneville Mon. 1:30pm 1			game 27	Timpanogos		
10	4:00 5-4 Bonneville	16-7		7:00 pm	3-2		
10	Woods Cross	S	now Canyo	n <i>Nednesday</i>	Tiros		Taran T
	Mtn View *					LES SCH	IWAB
	Mnt. Crest Mon. 4:30pm 1	9 Mtn. Crest	game 26	Mountain Crest		-	
	4:00 8-7 Mtn. Crest	13-4	Wed. 4:00 p	EID -			
11	Provo	game 24.	Mtn. Crest	6245-	* indicates home team	1	
	Pine View *		12-7			-	
	Box Elder Mon. 7:00pm 2						
	4:00 7-6 Lehi	3-2					
12	Lehi	_					

Home teams are pre-determined by seed for games 1-16. For games 17-22 home team is pre-determined. After that, the team that has been home team the least during the tournament (beginning with Game #17) will be the home team. A coin toss will determine home team if both teams have the same seed (games 9-16) or have been the home team an equal number of times (games 23-31).

Either Region 9 #2 or Region 5 #4 will qualify for post-season, but not both. For region 9 #2 to qualify, that school must finish in 2nd place (host home game) or 3rd place (road game) in the split region. If Region 9 #2 does not qualify, then Region 5 #4 will qualify and play Region 8 #1

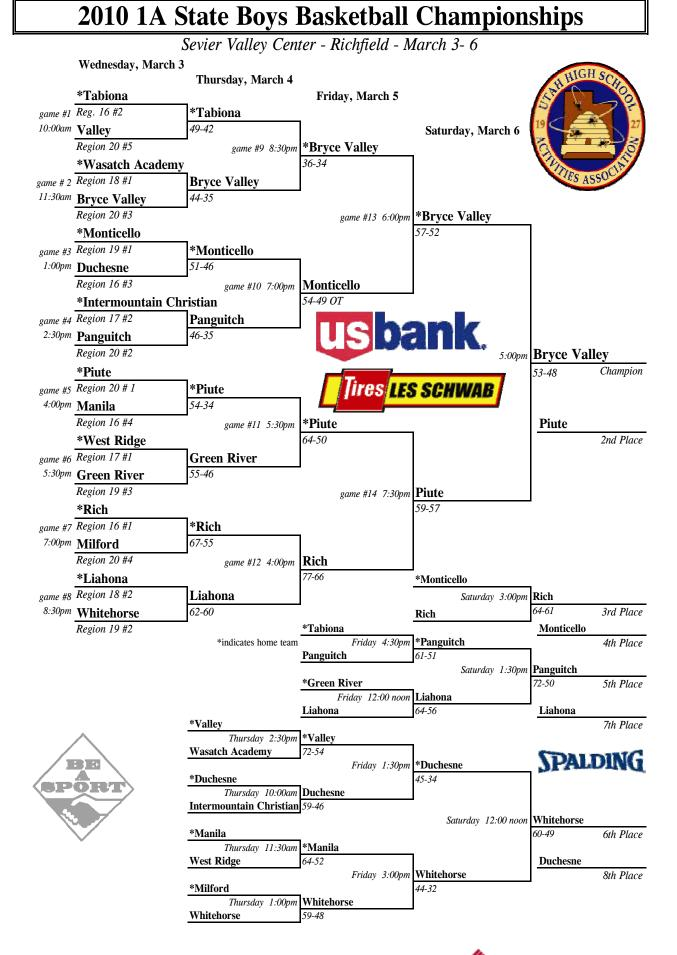


### Baseball - 5A





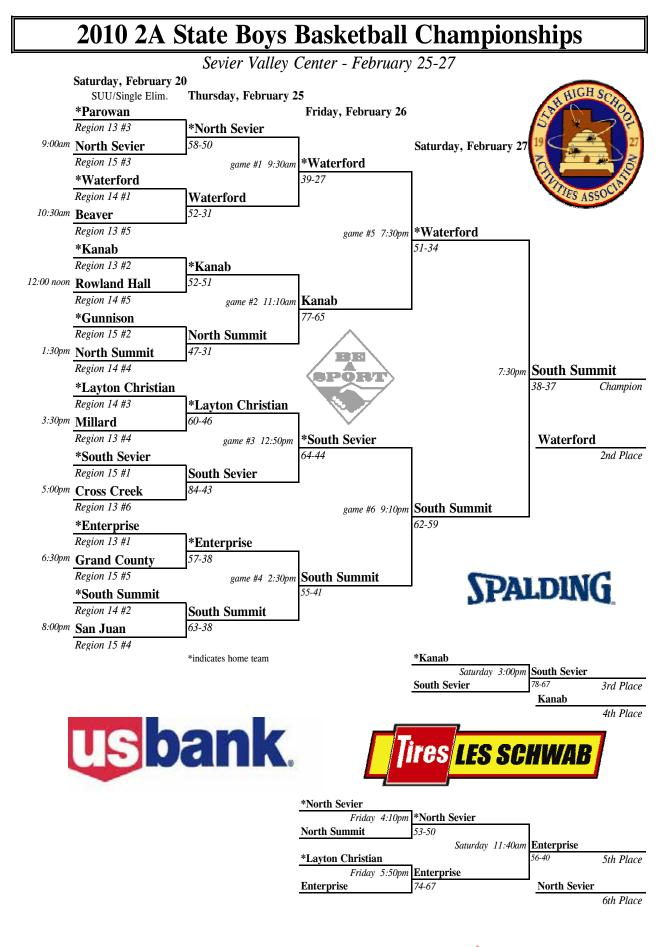
# **Basketball - Boys 1A**



MOUNTAIN AMERICA

CREDIT UNION

# **Basketball - Boys 2A**





# **Basketball - Boys 3A**

### 2010 3A State Boys Basketball Championships

I

**MOUNTAIN AMERICA** 

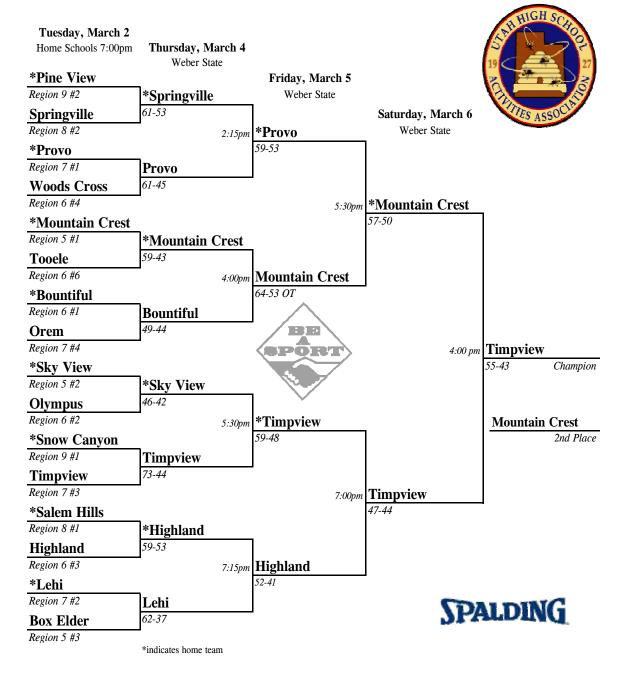
CREDIT UNION

	Utah Valley Uni	versity - Februar	y 25 - 27	
Saturday, February 20				
•	Thursday, February 2	5		SH HIGH SON
*Juan Diego	•	Friday, February 26		
<i>Region 11 #2</i>	*Juan Diego	•		
Richfield	44-37		Saturday, February 27	19
Region 12 #3	game #1 9:30am	*Hurricane	_	
*Hurricane	-	60-49		
Region 9 #1	Hurricane			THES ASSOCIA
Union	69-48			
Region 10 #4		game #5 7:30pm	*Wasatch	_
*Wasatch			61-54	
Region 10 #1	*Wasatch			
Grantsville	62-34			
Region 11 #5	game #2 11:10am	Wasatch		
*Juab		63-54	-	
Region 12 #2	Morgan	$\wedge$		
Morgan	49-42 OT			
Region11 #3	1		4.00pm	Wasatch
*Park City		SPORT	1.00pm	45-24 Champion
Region 10 #2	*Cedar	1.		
Cedar	52-49			
Region 9 #3	game #3 12:50pm	*Fmerv		Judge Memorial
*Emery	gume #5 12.50pm	40-33	7	2nd Place
Region 12 #1	Emery	10 00		2.100 1 10000
Ben Lomond	66-55	1		
Region 11 #4	00.00	aama #6_0,10mm	Judge Memorial	
*Judge Memorial		game #0 9:10pm	56-46	]
Region 11 #1	*Judge Memorial		50 10	
Delta	71-42	1		
Region 12 #4	1	Judge Memorial	DA	LDING
*Desert Hills	game #4 2:30pm	50-46 OT	JE	UPHU U
Region 9 #2	Decent IIIIa	50 10 01		
-	Desert Hills 74-49	J		
Amer. Leadership	/4-49			
Region 10 #3	*indicates home team		*Hurricane	
			Saturday 11:40 am	Hurricane
			Emery	76-59 3rd Place
				Emery
States and				4th Place
ISba				
			res <mark>les sc</mark> i	HWAB
DATE:				
		*Juan Diego	_	
		Friday 4:10pm		7
		Morgan	73-44	Morgan
		*Cedar	Saturday 11:40am Activity Center	
		Friday 5:50pm	Desert Hills	51111111
		Desert Hills	46-45	Desert Hills
				6th Place

### **Basketball - Boys 4A**

### 2010 4A State Boys Basketball Championships

Home Schools and Weber State University, Ogden, Ut March 2 - 6



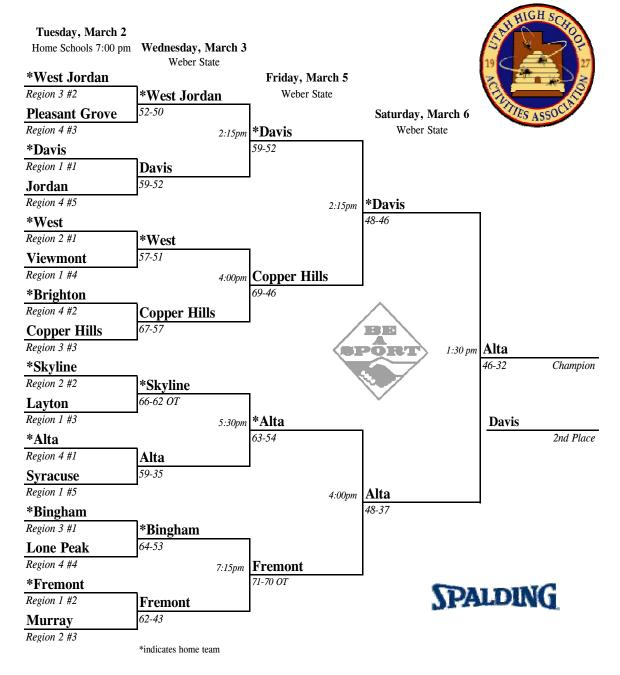




# **Basketball - Boys 5A**

### 2010 5A State Boys Basketball Championships

Home Schools and Weber State University, Ogden, Ut - March 2 - 6

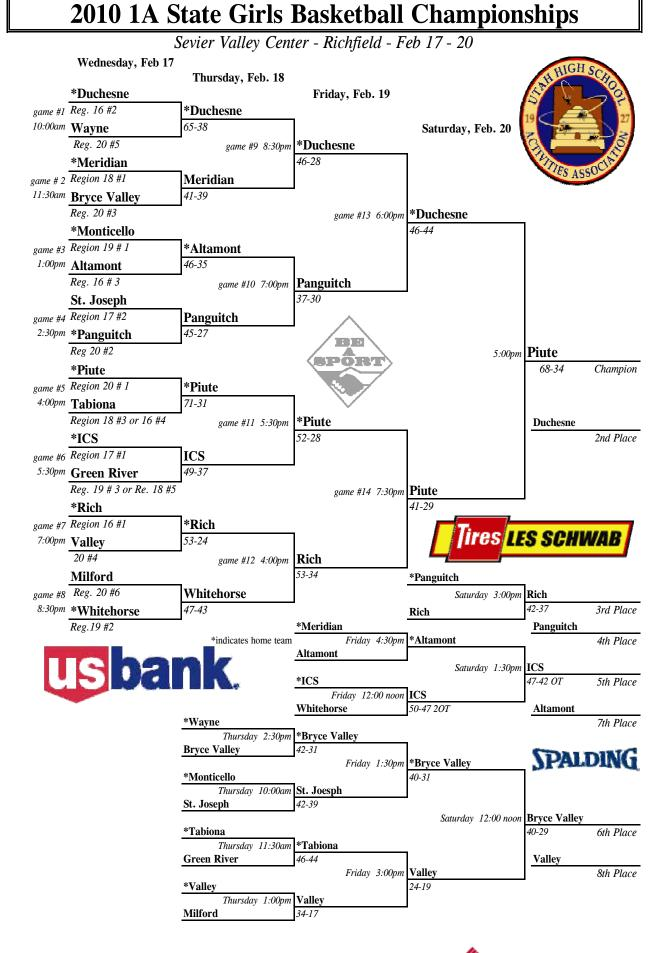








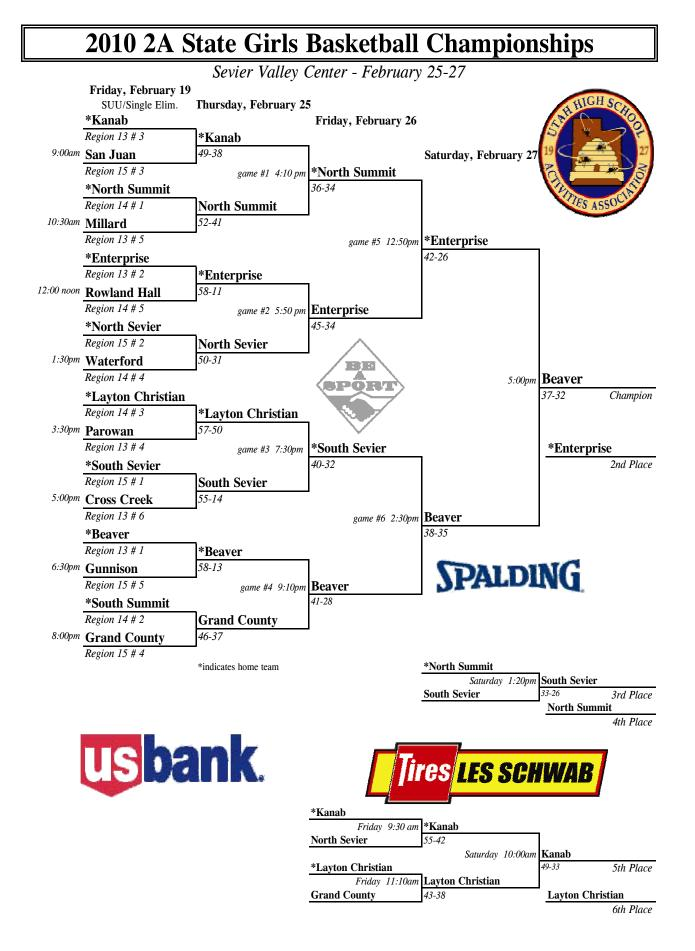
# **Basketball - Girls 1A**



MOUNTAIN AMERICA

CREDIT UNION

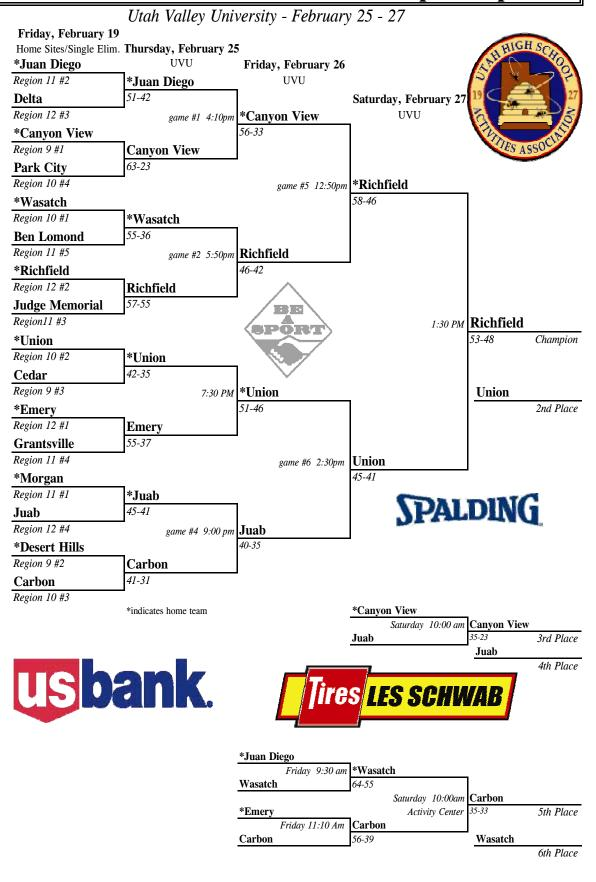
# **Basketball - Girls 2A**





# **Basketball - Girls 3A**

2010 3A State Girls Basketball Championships



MOUNTAIN AMERICA

CREDIT UNION

# **Basketball - Girls 4A**

### **2010 4A State Girls Basketball Championships**

Home Schools and Salt Lake Community College Feb. 23 - 27

Tuesday, Feb. 23 Home Schools 7:00pm	Thursday, February 2	5		STAT HIGH SCROE
*Ding View	SLCC	Friday Fahmany 26		19 27
*Pine View Region 9 #2	*D' X/'.	Friday, February 26		
0	*Pine View	SLCC		
Spanish Fork	37-36		Saturday, February 27	TIES ASSOC
Region 8 #2	7:15pm	*Timpanogos	SLCC	
*Timpanogos	_	52-46		
Region 7 #1	Timpanogos			
Olympus	42-17	-		
Region 6 #4		5:30pm	*Timpanogos	
*Mt. Crest			49-46 OT	
Region 5 #1	*Mt. Crest			
Salem Hills	49-36	]		
Region 8 #3	5.30pm	Mt. Crest		
*Woods Cross	cicopiii	49-42	1	
Region 6 #1	Woods Cross	$\wedge$		
Lehi	67-37	BE		
Region 7 #4		SPORT	1:00 PM	Springville
*Sky View			1.00 1 101	42-36 Champion
Region 5 #2	*Sky View			
Highland	70-32			
Region 6 #2		*Snow Canyon		Timpanogos
*Snow Canyon	4:00pm	59-52	1	2nd Place
Region 9 #1	Snow Canyon	57 52		2/10/1/10/00
0	53-43			
Provo Region 7 #3	55-45		G	
0		7:00pm	Springville	
*Springville Region 8 #1	]		50-55	
Ū.	*Springville	1		
Orem	70-43	a		
Region 7 #5	2:15pm	Springville		
*Mountain View	7	65-54 OT		
Region 7 #2	Mountain View	5	AL DIATC	
Bountiful	54-30	36	ALDING	
Region 6 #5	*indiantas homo toom			
	*indicates home team			







# **Basketball - Girls 5A**

### 2010 5A State Girls Basketball Championships

Home Schools and Salt Lake Community College February 23 - 27

Tuesday, February 2. Home Schools 7:00 pm	3 Wednesday, February	24		Stati HIGH SCHOOL
* <b>D</b> •	SLCC			19 27
*Riverton		Friday, February 26		
Region 3 #2	*Brighton	SLCC		
Brighton	46-44		Saturday, February 27	TIES ASSOCIE
Region 4 #3	2:15pm	*Syracuse	SLCC	
*Syracuse		66-48		
Region 1 #1	Syracuse			
Alta	92-67	-		
Region 4 #5	-	2:15pm	*Syracuse	
*Skyline		1	6/-39	]
Region 2 #1	*Skyline			
Weber	38-18	]		
Region 1 #4		Skyline		
*Lone Peak	noopm	39-29	1	
Region 4 #2	Taylorsville	$\wedge$		
Taylorsville	61-54	BE		
Region 3 #3	_	SPORT	11:00 AM	Syracuse
*Murray				62-49 Champion
Region 2 #2	*Fremont			
Fremont	66-57 2 <i>0</i> T			
Region 1 #3	<b>5</b> :30pm	*American Fork		Pleasant Grove
*American Fork	1	43-41	]	2nd Place
Region 4 #1	American Fork			
Roy	73-56	1		
Region 1 #5	-	4:00pm	Pleasant Grove	
*Bingham			58-44	4
Region 3 #1	*Pleasant Grove			
<b>Pleasant Grove</b>	47-43			
Region 4 #4	<b>7</b> :15pm	Pleasant Grove	Constant	
*Clearfield		45-33	SPALD	UNG
Region 1 #2	Clearfield			
Hunter	39-25			
Region 2 #3	-			
	*indicates home team			





# **Cross Country - 1A**

### **1A Girls**

Place	Team	Places	Score
1.	St. Joseph CHS	2, 3, 4, 6, 7, (9), (24)	22
2.	Rich HS	5, 12, 17, 18, 27, (29), (30)	79
3.	Wayne HS	8, 10, 22, 23, 25, (26), (32)	88
4.	Panguitch HS	13, 14, 15, 34, 38, (39), (50)	114
5.	Monticello HS	1, 11, 28, 36, 49, (53), (60)	125
6.	Christian Heritage School	20, 21, 40, 44, 47, (0), (0)	172
7.	Altamont HS	19, 31, 37, 42, 48, (51), (55)	177
8.	Valley HS	33, 35, 43, 45, 52, (61), (0)	208
9.	Whitehorse HS	16, 54, 56, 62, 63, (64), (0)	251
10.	Milford HS	41, 46, 57, 58, 59, (65), (66)	261

Place	Team	Places	Score
1.	St. Joseph CHS	5, 8, 13, 25, 26, (64), (66)	77
2.	Rich HS	1, 9, 12, 51, 52, (62), (0)	125
3.	Whitehorse HS	2, 16, 17, 39, 56, (72), (83)	130
4.	Piute HS	4, 10, 37, 38, 53, (55), (57)	142
5.	Panguitch HS	18, 28, 32, 36, 41, (48), (50)	155
Т6.	Duchesne HS	7, 24, 31, 40, 60, (65), (67)	162
Т6.	Valley HS	3, 19, 27, 44, 69, (0), (0)	162
8.	Monticello HS	11, 22, 34, 35, 61, (68), (75)	163
9.	Liahona HS	14, 29, 42, 46, 49, (54), (70)	180
10.	Wasatch Academy	6, 21, 43, 45, 76, (81), (87)	191
11.	Oakley School	23, 30, 47, 58, 71, (82), (85)	229
12.	Bryce Valley HS	15, 33, 59, 73, 74, (78), (79)	254
13.	Pinnacle Canyon Acad	20, 63, 77, 80, 84, (86), (88)	324



# **Cross Country - 2A**

### 2A Girls

Place	Team	Places	Score
1.	Parowan HS	5, 7, 10, 12, 14, (15), (18)	48
2.	San Juan HS	2, 6, 9, 17, 23, (24), (29)	57
3.	North Summit HS	1, 8, 16, 19, 22, (40), (0)	66
4.	South Summit HS	4, 11, 25, 26, 33, (37), (0)	99
5.	Enterprise HS	13, 20, 21, 28, 30, (32), (38)	112
6.	North Sevier HS	3, 27, 31, 34, 35, (36), (39)	130

Place	Team	Places	Score
1.	Rowland Hall	2, 5, 9, 11, 29, (33), (39)	56
2.	San Juan HS	3, 14, 17, 23, 24, (26), (43)	81
3.	Millard HS	4, 7, 13, 30, 32, (36), (47)	86
4.	North Sevier HS	1, 16, 18, 20, 38, (45), (56)	93
5.	North Summit HS	6, 10, 35, 37, 44, (48), (52)	132
6.	Enterprise HS	15, 25, 28, 31, 34, (40), (51)	133
7.	South Summit HS	8, 12, 19, 46, 49, (50), (53)	134
8.	Kanab HS	21, 22, 27, 41, 42, (54), (55)	153



# **Cross Country - 3A**

#### 3A Girls

Place	Team	Places	Score
1.	Park City HS	2, 4, 9, 10, 12, (17), (23)	37
2.	Cedar HS	3, 5, 7, 8, 19, (21), (24)	42
3.	Canyon View HS	6, 13, 22, 28, 36, (55), (76)	105
4.	Judge Memorial CHS	18, 26, 27, 34, 37, (41), (49)	142
5.	North Sanpete HS	15, 16, 20, 43, 62, (74), (83)	156
6.	Bear River HS	11, 35, 38, 51, 67, (70), (85)	202
7.	Juan Diego CHS	29, 30, 31, 50, 65, (66), (91)	205
8.	Wasatch HS	32, 33, 48, 52, 57, (68), (73)	222
9.	Carbon HS	14, 25, 58, 64, 69, (97), (0)	230
10.	Desert Hill HS	1, 46, 60, 75, 79, (81), (82)	261
T11.	Morgan HS	39, 45, 56, 78, 90, (93), (103)	308
T11.	Delta HS	40, 47, 59, 61, 101, (113), (118)	308
13.	Juab HS	44, 53, 54, 84, 86, (88), (106)	321
14.	Manti HS	42, 63, 92, 96, 102, (104), (112)	395
15.	Emery HS	71, 72, 87, 107, 109, (110), (116)	446
16.	Grantsville HS	77, 89, 95, 98, 100, (105), (111)	459
17.	Union HS	80, 94, 99, 108, 114, (115), (117)	495

Place	Team	Places	Score
1.	Bear River HS	4, 8, 9, 11, 18, (37), (42)	50
2.	Canyon View HS	3, 5, 7, 12, 29, (45), (47)	56
3.	Park City HS	1, 6, 13, 14, 24, (39), (44)	58
4.	Cedar HS	2, 25, 30, 31, 36, (51), (72)	124
5.	Desert Hill HS	15, 17, 23, 43, 59, (63), (70)	157
6.	Richfield HS	22, 28, 34, 35, 75, (84), (119)	194
7.	Juab HS	19, 33, 48, 53, 64, (101), (103)	217
8.	Judge Memorial CHS	26, 38, 41, 56, 57, (62), (78)	218
9.	Wasatch HS	16, 49, 54, 55, 60, (79), (98)	234
10.	Morgan HS	10, 40, 61, 66, 76, (82), (113)	253
11.	Carbon HS	21, 32, 69, 80, 83, (95), (99)	285
12.	Ben Lomond HS	27, 50, 58, 96, 97, (102), (109)	328
13.	Union HS	20, 67, 71, 90, 107, (110), (114)	355
14.	North Sanpete HS	65, 68, 73, 81, 87, (88), (104)	374
15.	Juan Diego CHS	46, 74, 85, 86, 94, (100), (112)	385
16.	Delta HS	52, 92, 93, 105, 106, (108), (117)	448
17.	Emery HS	77, 89, 91, 111, 115, (116), (118)	483



# **Cross Country - 4A**

#### 4A Girls

Place	Team	Places	Score
1.	Ogden HS	1, 5, 6, 22, 27, (35), (36)	61
2.	Mountain Crest HS	3, 4, 23, 25, 34, (53), (59)	89
3.	Mountain View HS	7, 10, 12, 14, 51, (69), (78)	94
4.	Timpanogos HS	18, 19, 26, 28, 31, (45), (70)	122
5.	Timpview HS	8, 16, 33, 55, 58, (68), (104)	170
6.	Lehi HS	15, 17, 52, 60, 62, (64), (97)	206
7.	Maple Mountain HS	39, 42, 43, 46, 57, (66), (75)	227
8.	East HS	2, 9, 44, 88, 90, (103), (112)	233
9.	Sky View HS	13, 24, 32, 83, 86, (102), (109)	238
10.	Pine View HS	11, 29, 30, 91, 94, (96), (108)	255
11.	Bountiful HS	50, 56, 61, 73, 82, (100), (101)	322
12.	Uintah HS	21, 40, 48, 105, 110, (111), (113)	324
T13.	Snow Canyon HS	41, 54, 65, 74, 93, (98), (117)	327
T13.	Woods Cross HS	20, 37, 79, 84, 107, (115), (116)	327
15.	Salem Hills HS	49, 63, 67, 71, 81, (114), (118)	331
16.	Box Elder HS	47, 72, 76, 80, 87, (92), (0)	362
17.	Stansbury HS	38, 77, 85, 89, 95, (99), (106)	384

Place	Team	Places	Score
1.	Pine View HS	1, 2, 8, 13, 14, (65), (75)	38
2.	Mountain View HS	10, 11, 12, 20, 21, (22), (33)	74
3.	Sky View HS	15, 17, 26, 28, 30, (49), (58)	116
4.	Orem HS	6, 18, 19, 27, 52, (56), (67)	122
5.	Mountain Crest HS	9, 36, 47, 50, 59, (62), (63)	201
6.	Springville HS	3, 38, 46, 54, 66, (94), (101)	207
7.	Timpanogos HS	4, 25, 32, 71, 80, (99), (105)	212
8.	Lehi HS	29, 37, 41, 44, 73, (107), (0)	224
9.	Ogden HS	31, 35, 39, 61, 68, (92), (103)	234
10.	Stansbury HS	7, 51, 53, 76, 85, (87), (110)	272
11.	Box Elder HS	5, 43, 57, 88, 98, (108), (0)	291
12.	Salem Hills HS	23, 55, 74, 77, 81, (83), (102)	310
13.	Bountiful HS	42, 48, 60, 79, 89, (106), (109)	318
14.	Maple Mountain HS	16, 45, 72, 90, 97, (111), (0)	320
15.	Woods Cross HS	24, 64, 70, 84, 86, (91), (96)	328
16.	Snow Canyon HS	34, 69, 78, 82, 93, (95), (104)	356
17.	Highland HS	40, 100, 112, 113, 114, (115), (0)	479



# **Cross Country - 5A**

#### **5A Girls**

Place	Team	m Places	
1.	Davis HS	1, 3, 14, 17, 23, (29), (36)	58
2.	Skyline HS	2, 4, 16, 25, 39, (54), (59)	86
3.	American Fork HS	6, 7, 11, 38, 48, (67), (71)	110
4.	Alta HS	15, 21, 22, 24, 30, (35), (56)	112
5.	Bingham HS	8, 10, 28, 60, 63, (83), (86)	169
6.	Lone Peak HS	9, 19, 20, 50, 78, (92), (94)	176
7.	Herriman HS	12, 32, 40, 45, 64, (85), (0)	193
8.	Viewmont HS	18, 26, 34, 41, 84, (91), (96)	203
9.	Jordan HS	13, 27, 37, 68, 89, (90), (103)	234
10.	Fremont HS	43, 46, 51, 55, 79, (87), (99)	274
11.	West Jordan HS	42, 57, 58, 66, 69, (100), (105)	292
12.	Syracuse HS	5, 44, 72, 88, 93, (95), (115)	302
13.	Copper Hills HS	31, 47, 73, 80, 81, (82), (0)	312
14.	Roy HS	49, 53, 62, 75, 76, (108), (0)	315
15.	Murray HS XC	33, 52, 97, 98, 102, (106), (113)	382
16.	Hunter HS	70, 74, 77, 104, 109, (114), (116)	434
17.	West HS	61, 65, 101, 107, 110, (111), (112)	444

Place	Team	Places	Score
1.	American Fork HS	1, 2, 4, 6, 8, (13), (16)	21
2.	Davis HS	9, 12, 15, 17, 22, (24), (26)	75
3.	Bingham HS	19, 25, 30, 33, 51, (61), (77)	158
4.	Pleasant Grove HS	10, 28, 40, 45, 46, (64), (95)	169
5.	Lone Peak HS	5, 42, 52, 54, 59, (68), (84)	212
6.	Weber HS	18, 37, 43, 58, 60, (62), (81)	216
7.	<b>Riverton HS</b>	14, 31, 44, 72, 74, (75), (80)	235
8.	Hillcrest HS	20, 23, 38, 69, 89, (94), (103)	239
9.	Herriman HS	27, 41, 48, 65, 66, (67), (86)	247
10.	Kearns HS	7, 11, 70, 83, 97, (112), (0)	268
11.	Viewmont HS	21, 29, 36, 92, 98, (105), (115)	276
12.	Syracuse HS	34, 35, 50, 79, 93, (96), (111)	291
13.	Hunter HS	3, 32, 47, 101, 114, (116), (117)	297
14.	Clearfield HS	49, 56, 71, 76, 99, (104), (113)	351
15.	Skyline HS	55, 73, 78, 82, 87, (88), (91)	375
16.	Murray HS XC	53, 57, 85, 100, 106, (107), (109)	401
17.	Cottonwood HS	39, 63, 90, 102, 108, (110), (0)	402



# Drill - 1A, 2A, 3A

### 2010 UHSAA State Drill Cometitions 1A, 2A, 3A DRILL TEAM CHAMPIONS Final Results

1A MILITARY		
1st	Duchesne	
2nd	Piute	
3rd	Tabiona	
4th	Altamont	
5th	St. Joseph	

2A MILITARY	
1st	South Sevier
2nd	Millard
3rd	Kanab
4th	North Summit
5th	GunnisonValley

<b>3A MILITARY</b>	
1st	Cedar
2nd	Canyon View
3rd	Bear River
4th	Wasatch
5th	Richfield

1A DANCE	
1st	Duchesne
2nd	Altamont
3rd	Piute
4th	St. Joseph
5th	Tabiona

1A KICK	
1st	Duchesne
2nd	Piute
3rd	Tabiona
4th	Altamont
5th	St. Joseph

1A OVERALL	
1st	Duchesne
2nd	Piute
3rd	Tabiona
4th	Altamont
5th	St. Joseph

2A DANCE	
1st	Millard
2nd	South Sevier
3rd	Kanab
4th	North Summit
5th	South Summit

2A KICK	
1st	South Sevier
2nd	Millard
3rd	North Summit
4th	Kanab
5th	<b>Gunison Valley</b>

2A OVERALL	
1st	South Sevier
2nd	Millard
3rd	Kanab
4th	North Summit
5th	South Summit

<b>3A DANCE</b>	
1st	Cedar
2nd	Canyon View
3rd	Bear River
4th	Emery
5th	Wasatch

3A KICK	
1st	Cedar
2nd	Canyon View
3rd	Bear River
4th	Juan Diego
5th	Emery

<b>3A OVERALL</b>	
1st	Cedar
2nd	Canyon View
3rd	Bear River
4th	Wasatch
5th	Emery



### **Drill - 4A, 5A**

### 2010 UHSAA State Drill Cometitions 4A, 5A DRILL TEAM CHAMPIONS Final Results

4A MILITARY	
1st	Bountiful
2nd	Bonneville
3rd	Dixie
4th	Logan
5th	Maple Mountain

4A DANCE		
1st	Bountiful	
2nd	Bonneville	
3rd	Dixie	
4th	Maple Mountain	
5th	Olympus	

4A KICK		
1st	Bountiful	
2nd	Dixie	
3rd	Bonneville	
4th	Maple Mountain	
5th	Logan	

4A OVERALL		
1st	Bountiful	
2nd	Bonneville	
3rd	Dixie	
4th	Maple Mountain	
5th	Logan	

<b>5A MILITARY</b>		
1st	Bingham	
2nd	Hillcrest	
3rd	Lone Peak	
4th	Brighton	
5th	Hunter	

<b>5A DANCE</b>		
1st	Lone Peak	
2nd	Bingham	
3rd	Hillcrest	
4th	Brighton	
5th	Hunter	

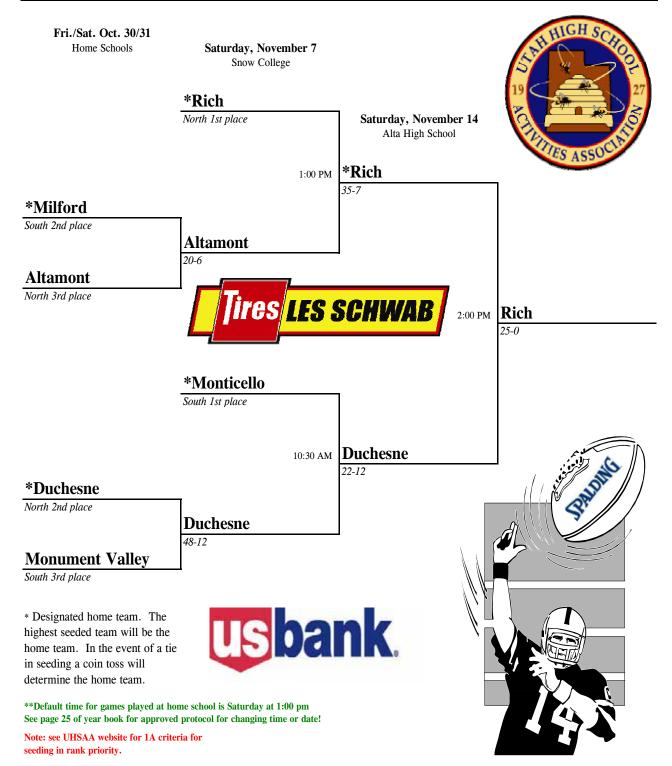
5A KICK		
1st	Bingham	
2nd	Hillcrest	
3rd	Lone Peak	
4th	Northridge	
5th	Brighton	

5A OVERALL		
1st	Bingham	
2nd	Hillcrest	
3rd	Lone Peak	
4th	Brighton	
5th	Hunter	



# Football - 1A

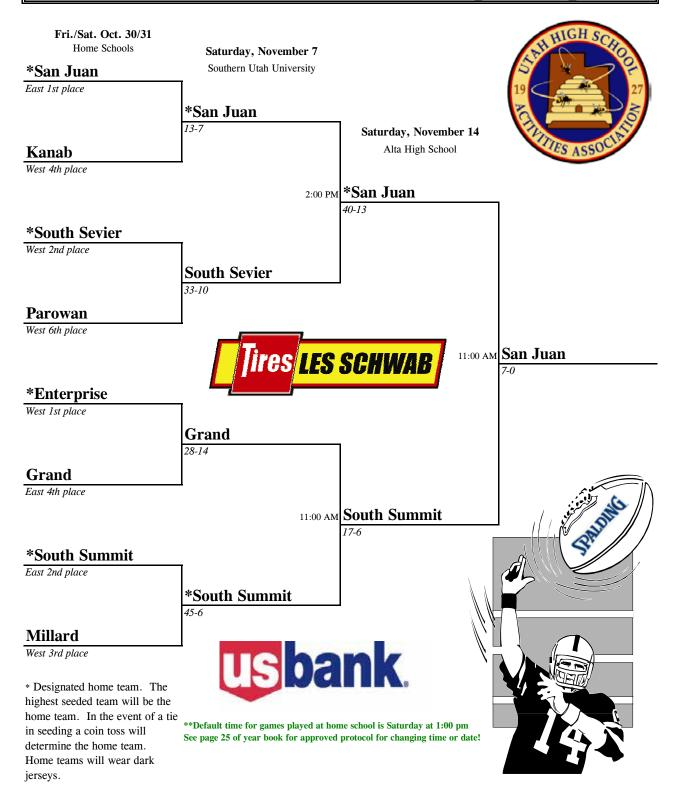






# Football - 2A

### 2009 2A State Football Championships





# Football - 3A

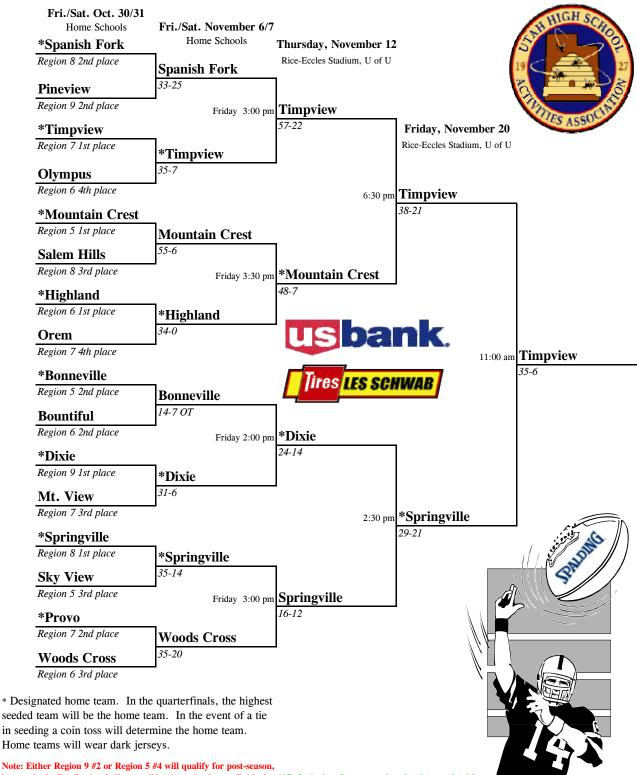
### 2009 3A State Football Championships





# Football - 4A

### 2009 4A State Football Championships



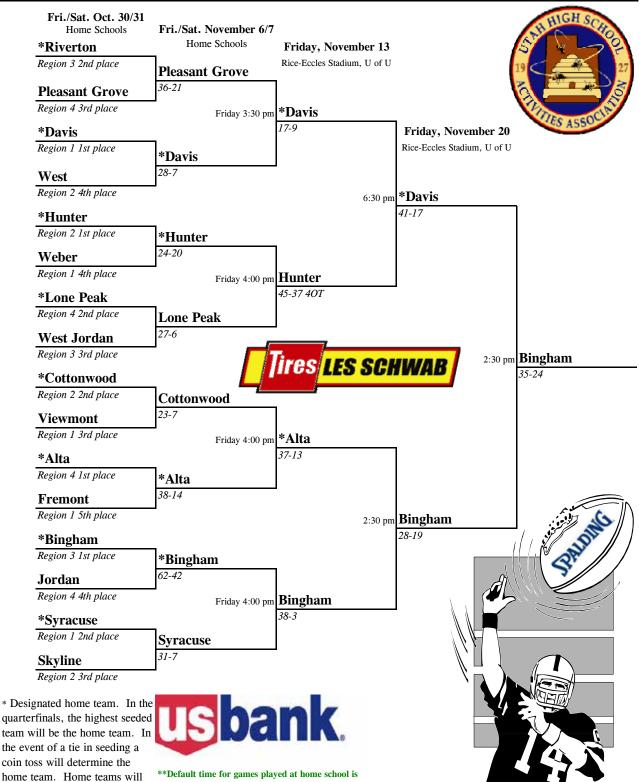
but not both. For Region 9 #2 to qualify, that school must finish in \*\*Default time for games played at home school is 2nd place (host home game) or 3rd place (road game) in the split region. If Region 9 #2 does not qualify, then Region 5 #4 will qualify and play Region 8 #1.

Saturday at 1:00 pm. See page 25 of year book for approved protocol for changing time or date!



# Football - 5A

### 2009 5A State Football Championships



\*\*Default time for games played at home school is Saturday at 1:00 pm. See page 25 of year book for approved protocol for changing time or date!



wear dark jerseys.

# Golf - Boys 1A (Spring)

### 2010 Boys 1A Golf Championship

May 11 & 12, 2010 Oquirrh Hills Golf Course

#### <u>Team Scores</u>

1st	Milford	705
2nd	Intermounain Christian	713
3rd	St. Joseph	739
4th	Rich	752
5th	Duchesne	793
6th	Panguitch	819

#### **Individual Scores**

Medalist	Wes Poulson	160 - Intermountain Christian
T-2nd	Caden Anderson	167 - Rich
T-2nd	Clay Williams	167 - Valley
4th	Travis Hatch	168 - Milford
5th	Dylan Jones	169 - Milford
6th	Hayes Clement	170 - Intermountain Christian
T-7th	Rob Puskedra	172 - St. Joseph
T-7th	Tyson McDermott	172 - Milford
9th	Dexter Humphreys	179 - Panguitch
10th	John Voinovich	183 - St. Joseph
11th	Austin Thompson	185 - Duchesne
12th	Patrick Schwartz	189 - Intermountain Christian
13th	Zach Stelby	190 - St. Joseph
14th	Kyle Wilderson	191 - Duchesne
15th	Kindle Warner	194 - Intermountain Christian
16th	Bracken Pinter	194 - Rich
17th	Colton Murphy	195 - St. Joseph
18th	Austin Theime	196 - Milford
19th	Kalen Larson	197 - Rich
20th	Wade Anderson	198 - Rich
21st	Trever Campeau	199 - Milford
	Tyler Anthony	204 - St. Joseph
	Zach Brophy	204 - Panguitch
	Shawn Boyle	205 - Intermountain Christian
	Max Lewis	206 - Duchesne
	Dillon Williams	210 - Milford
	Dallin Willis	215 - Rich
	Jason Chugg	215 - Duchesne
	Taylor Daniels	216 - St. Joseph
	Kade Harris	219 - Duchesne
31st	Kaleb Thomson	222 - Rich
32nd	- ··· · · · · · · · · · · · · · · · · ·	223 - Panguitch
33rd		227 - Panguitch
34th	F	228 - Duchesne
35th	Brandon Birch	232 - Panguitch



## **Golf - Boys 2A**

### 2009 Boys 2A Golf Championship **The Barn Golf Course**

#### **Team Scores**

1st	Rowland Hall	624
2nd	South Summit	651
3rd	Waterford	694
4th	Grand County	702
5th	Beaver	731
6th	Layton Christian	734
T-7th	South Sevier	757
T-7th	Millard	757
9th	San Juan	785

#### **Individual Scores**

Medalist	Taylor Haws
2nd	Carson Huiskamp
3rd	Joey Polychronis
4th	Forrest Lucas
5th	Quentin Morse
6th	Mike Louder
T-7th	Braxton Williams
T-7th	Sam Nolan
9th	Kristyon Saunders
10th	Mic Laurel
T-11th	Austin Gedding
T-11th	Taylor Samuelin
T-13th	Ben Harries
T-13th	Johnny Bebbington
15th	Zak Hazlett
16th	Hunter Lucas
17th	Taylor Docbin
18th	Levi Sjoblrn
T-19th	Cullin Johns
T-19th	Adam Aldous
T-21st	Randy Bowers
T-21st	Britton Coil
23rd	Dallon Murdoch
T-24th	Chris Lee
T-24th	Taylor Baker
T-26th	Dale Thomas
T-26th	Chris Dowell
T-26th	Jay T. Anderson
29th	Trent Butler
30th	Casey Lundgren

#### 143 - Sout

- South Summit						
- Rowland Hall		T-31st	Hunter Butterfield		188	-
- Rowland Hall		T-31st	Kaden King		188	-
- South Summit		T-33rd	Shea Sweson		189	-
- Rowland Hall		T-33rd	Rhet Wadsworth		189	-
- Millard		35th	Aaron Yardley		191	-
- Beaver		36th	Jed Hazlett		195	-
- Rowland Hall		37th	Joe Jackson		197	-
- Grand County		T-38th	Hunter Hansen		199	-
- Waterford		T-38th	Kyle Robinson		199	-
- Layton Christian		40th	Aaron Johnson		201	-
- Waterford		41st	Kyle Yockey		202	-
- Rowland Hall		42nd	Cameron Turk		203	-
- Rowland Hall		43rd	Scott Bennett		205	-
- Grand County		44th	Andrew Smith		205	-
- South Summit		45th	Branden Bair		207	-
- Waterford		46th	Spencer Brandford		208	-
- Grand County		47th	Race Parson		209	-
- Layton Christian		48th	Tim Turk		210	-
- Waterford		T-49th	Grant Ross		212	-
-		T-49th	Tyrell Nielson		212	-
- South Summit		T-49th	Taylor Frampton		212	-
- Beaver		52nd	Chris Kline		213	-
- South Sevier		53rd	Michael Thurgood		224	-
- South Summit						-
- Grand County						-
- South Sevier						-
- Waterford						-
- Layton Christian						-
- South Summit						-
	<ul> <li>Rowland Hall</li> <li>Rowland Hall</li> <li>South Summit</li> <li>Rowland Hall</li> <li>Millard</li> <li>Beaver</li> <li>Rowland Hall</li> <li>Grand County</li> <li>Waterford</li> <li>Layton Christian</li> <li>Waterford</li> <li>Rowland Hall</li> <li>Grand County</li> <li>South Summit</li> <li>Waterford</li> <li>Grand County</li> <li>South Summit</li> <li>Waterford</li> <li>South Summit</li> <li>Beaver</li> <li>South Summit</li> <li>Beaver</li> <li>South Sevier</li> <li>South Sevier</li> <li>South Sevier</li> <li>South Sevier</li> <li>Waterford</li> <li>Grand County</li> </ul>	<ul> <li>Rowland Hall</li> <li>Rowland Hall</li> <li>South Summit</li> <li>Rowland Hall</li> <li>Millard</li> <li>Beaver</li> <li>Rowland Hall</li> <li>Grand County</li> <li>Waterford</li> <li>Layton Christian</li> <li>Waterford</li> <li>Rowland Hall</li> <li>Grand County</li> <li>South Summit</li> <li>Waterford</li> <li>Grand County</li> <li>South Summit</li> <li>Waterford</li> <li>South Summit</li> <li>Beaver</li> <li>South Summit</li> <li>Beaver</li> <li>South Summit</li> <li>Grand County</li> <li>South Sevier</li> <li>South Summit</li> <li>Grand County</li> <li>South Sevier</li> <li>South Sevier</li> <li>South Sevier</li> <li>Waterford</li> <li>Grand County</li> <li>Layton Christian</li> </ul>	- Rowland HallT-31st- Rowland HallT-31st- South SummitT-33rd- Rowland HallT-33rd- Millard35th- Beaver36th- Rowland Hall37th- Grand CountyT-38th- WaterfordT-38th- Layton Christian40th- Waterford41st- Rowland Hall43rd- Grand County44th- South Summit45th- Grand County44th- South Summit45th- Waterford46th- Grand County47th- South Summit48th- WaterfordT-49th- South Summit52nd- South Summit53rd- South Summit53rd- South Summit53rd- South Summit53rd- South Sevier53rd- South Sevier51rd- South Se	- Rowland HallT-31stHunter Butterfield- Rowland HallT-31stKaden King- South SummitT-33rdShea Sweson- Rowland HallT-33rdRhet Wadsworth- Millard35thAaron Yardley- Beaver36thJed Hazlett- Rowland Hall37thJoe Jackson- Grand CountyT-38thHunter Hansen- WaterfordT-38thHunter Hansen- Waterford40thAaron Johnson- Layton Christian40thAaron Johnson- Waterford41stKyle Yockey- Rowland Hall42rdCameron Turk- Rowland Hall43rdScott Bennett- Grand County44thAndrew Smith- South Summit45thBranden Bair- Waterford47thRace Parson- Layton Christian48thTim Turk- South Summit52ndChris Kline- South Summit52ndChris Kline- South Summit53rdMichael Thurgood- South Sevier53rdMichael Thurgood- South Sevier53rdMichael Thurgood- South Sevier51rdJurgood- South Sevier51rdJurgood- South Sevier51rdJurgood- South Sevier51rdJur	- Rowland HallT-31stHunter Butterfield- Rowland HallT-31stKaden King- South SummitT-33rdShea Sweson- Rowland HallT-33rdRhet Wadsworth- Millard35thAaron Yardley- Beaver36thJed Hazlett- Rowland Hall37thJoe Jackson- Grand CountyT-38thHunter Hansen- WaterfordT-38thKyle Robinson- Layton Christian40thAaron Johnson- Waterford41stKyle Yockey- Rowland Hall42rdCameron Turk- Rowland Hall43rdScott Bennett- Grand County44thAndrew Smith- South Summit45thBranden Bair- Waterford47thRace Parson- Grand County47thRace Parson- Layton Christian48thTim Turk- South SummitT-49thGrant Ross- South Summit52rdChris Kline- South Summit52rdChris Kline- South Summit53rdMichael Thurgood- South Summit53rdMichael Thurgood- South Summit53rdMichael Thurgood- South Sevier53rdMichael Thurgood- South Sevier<	- Rowland HallT-31stHunter Butterfield188- Rowland HallT-31stKaden King188- South SummitT-33rdShea Sweson189- Rowland HallT-33rdRhet Wadsworth189- Millard35thAaron Yardley191- Beaver36thJed Hazlett195- Rowland Hall37thJoe Jackson197- Grand CountyT-38thHunter Hansen199- WaterfordT-38thHunter Hansen199- Layton Christian40thAaron Johnson201- Waterford41stKyle Yockey202- Rowland Hall42ndCameron Turk203- Rowland Hall42ndCameron Turk203- Rowland Hall42ndCameron Turk203- Rowland Hall42ndCameron Turk203- Rowland Hall42ndScott Bennett205- Grand County44thAndrew Smith205- South Summit45thBranden Bair207- Waterford46thSpencer Brandford208- Grand County47thRace Parson209- Layton Christian48thTim Turk210- WaterfordT-49thGrant Ross212- South Summit52ndChris Kline213- South Summit53rdMichael Thurgood224- South Summit53rdMichael Thurgood224- South Sevier53rdMichael Thurgood224





## **Golf - Boys 3A**

### 2009 Boys 3A Golf Championship Schneiter's Bluff Golf Course

#### **Team Scores**

1st	Park City	603
2nd	Judge Memorial	604
3rd	Desert Hills	622
4th	Carbon	628
5th	Juan Diego	639
6th	Wasatch	644
7th	Union	648
8th	Bear River	664
9th	Hurricane	674
10th	Delta	685

#### **Individual Scores**

Medalist	Chris Turner
2nd	Ethan Eisenbart
T-3rd	Jack Burrus
T-3rd	Jake Wagstaff
T-5th	Michael Hanover
T-5th	Jordan Pinedo
7th	Scott Murdoch
T-8th	Charlie Murphy
T-8th	Michael Orchard
10th	Brady Wellburn
T-11th	Michael Coopman
T-11th	Christian Adams
T-11th	Corbin Black
T-14th	Ryan Kearns
T-14th	Matt VanLeeuwen
T-14th	Nick Smart
T-17th	Jonathan Cronk
T-17th	Jordan Rose
T-19th	Jordan McDonald
T-19th	Kaden Hansen
21st	Brian Schwerin
22nd	Preston Wootton
23rd	Geoff Vogel
T-24th	Brady Hansgen
T-24th	Collin Murphy
T-24th	Alex Grange
T-24th	Wade Gifford
T-24th	Ryan Stahler
T-29th	Cole Dixon
T-29th	Thomas Rich
T-29th	Jaren McCourt

#### 141 - Judge Memorial

141	- Judge Memorial					
148	- Park City	T-32nd	Austin Midgley	1	64	- Juan Diego
149	- Park City	T-32nd	Kody Smith	1	64	- Delta
149	- Wasatch	34th	Tyler Ott	1	65	- Desert Hills
151	- Judge Memorial	35th	Camron Bruce	1	65	- Juan Diego
151	- Carbon	36th	Ryker Boulton	1	65	- Union
152	- Desert Hills	T-37th	Nate Lee	1	66	- Wasatch
153	- Judge Memorial	T-37th	Kaden Kullen	1	66	- Union
153	- Desert Hills	39th	Gentry Hatch	1	68	- Union
154	- Delta	T-40th	Colton Arnold	1	69	- Union
155	<ul> <li>Park City</li> </ul>	T-40th	Tag Stansworth	1	69	- Delta
155	- Desert Hills	T-42nd	Devin Brown	1	70	- Wasatch
155	- Carbon	T-42nd	Spencer Moulton	1	70	- Wasatch
156	<ul> <li>Park City</li> </ul>	T-44th	Ryker Thomas	1	72	- Bear River
156	<ul> <li>Park City</li> </ul>	T-44th	Cole Maxfield	1	72	- Delta
156	- Juan Diego	T-46th	Daniel Rich	1	73	- Desert Hills
157	- Juan Diego	T-46th	Gage Bigelow	1	73	- Carbon
157	- Bear River	48th	Justin Child	1	74	- Carbon
158	- Union	T-49th	Lyman Gustafson	1	75	- Wasatch
158	- Bear River	T-49th	Alan Cox	1	75	- Hurricane
159	<ul> <li>Park City</li> </ul>	T-49th	Benson Rich	1	75	- Hurricane
160	- Wasatch	52nd	Dillon Murry	1	77	- Union
161	- Carbon	53rd	Colby Shaw	1	79	- Bear River
162	<ul> <li>Judge Memorial</li> </ul>	T-54th	Josh Avarett	1	80	- Hurricane
162	<ul> <li>Judge Memorial</li> </ul>	T-54th	Dylan Hare	1	80	- Delta
162	- Juan Diego	56th	Brock Thompson	1	81	- Delta
162	- Hurricane	57th	Jade Barnard	1	82	- Juan Diego
162	- Hurricane	58th	Logan Parritt	1	84	- Bear River
163	<ul> <li>Judge Memorial</li> </ul>	59th	Brady Wilson		85	- Hurricane
163	- Desert Hills	60th	John Santos		88	- Delta
163	- Carbon	61st	Jon Davidson	1	90	- Bear River



## **Golf - Boys 4A**

### 2009 Boys 4A Golf Championship

### **Glen Eagle Golf Course**

#### **Team Scores**

Dixie	577
Bonneville	611
East	615
Orem	621
Tooele	630
Uintah	631
Timpanogos	633
Snow Canyon	633
Highland	634
Lehi	640
Woods Cross	647
	Bonneville East Orem Tooele Uintah Timpanogos Snow Canyon Highland Lehi

#### **Individual Scores**

#### 138 - Dixie

muiviuu								
Medalist	McCoy Willey	138	- Dixie					
2nd	Dalton Stanger	146	- Orem	T-3.	5th	Alex Baldridge	160	- Uintah
T-3rd	Connor Van Gilder	147	- Dixie	Т-З.	5th	McKay Parr	160	- Salem Hills
T-3rd	Stratton Schultz	147	- Uintah	T-42	nd?	Christian Earl	161	- East
T-5th	Nate Burr	148	- Snow Canyon	T-42	nd?	Espen Earl	161	- East
T-5th	Skylar Schone	148	- Pine View	T-42	nd?	Jabe Adams	161	- Highland
7th	Remington Schultz	149	- East	T-42	nd?	Devin Tovey	161	- Highland
T-8th	Tanner Alder	150	- Bonneville	T-42	nd?	Court Skabelund	161	- Logan
T-8th	Brock Glassman	150	- Bonneville	T-4	7th	Sherm Mattson	162	- Ogden
T-8th	Yoshi Suzuki	150	- Dixie	T-4	7th	Mitch Creer	162	- Highland
T-8th	Alex Howlet	150	- Olympus	T-4	7th	Braden Packard	162	- Lehi
T-8th	Haidan Heppler	150	- Dixie	T-4	7th	Zac Fisher	162	- Woods Cross
T-13th	Kris Cook	151	- Spanish Fork	T-5	1st	Cody Jensen	163	- Highland
T-13th	Michael Glauser	151	- Dixie	T-5	1st	Max Mertens	163	- Lehi
T-13th	Tyler Abarca	151	- Tooele	T-53	3rd	Christian Karren	165	- Uintah
T-13th	Jake Holt	151	- Tooele	T-53	3rd	Parker Wheeler	165	- Woods Cross
17th	Greg Diaz	152	- Bonneville	5.	5th	Tayler Cherry	166	- Bonneville
T-18th	Rory Sagers	153	- Orem	T-5	6th	Sam Harris	167	- Timpanogos
T-18th	Josh Bridge	153	- Snow Canyon	T-5	6th	Josh Bell	167	- Lehi
T-20th	A.J. Thomas	154	- Dixie	T-5	8th	Kurt Gilbert	168	- Orem
T-20th	Crew Carlson	154	- East	T-5	8th	Tyler Butler	168	- Tooele
T-20th	McCade Larsen	154	- Timpanogos	T-5	8th	Chad Staub	168	- Tooele
T-20th	Matt Hemple	154	- Lehi	T-5	8th	Tyler Wrigley	168	- Snow Canyon
T-20th	Elliott Naulu	154	<ul> <li>Spanish Fork</li> </ul>	T-5		Riley Bunker	168	- Lehi
T-25th	Eric Loosle	155	- Highland	63	3rd	Mason Summers	169	- Tooele
T-25th	Kolton Ostler	155	- Timpanogos	T-6-	4th	Brady Davis	170	- Uintah
T-25th	Peyton Hast	155	-	T-6-	4th	Chris Richley	170	- Snow Canyon
T-28th	Jesse Dodson	157	- Timpanogos	T-6	6th	Britton Green	171	- Orem
T-28th	Kellen Peery	157	- East	<i>T-6</i>	6th	Hayden Telford	171	- Timpanogos
30th	Dale Fuller	158	- Box Elder	T-6		Josh Thuet	171	- Snow Canyon
	Zane Rizzuto	159	- Bonneville		9th	John Koelliker	172	- Highland
	Nick Smith	159	- Bonneville		0th	Tyler Woolley	173	- Orem
	Jared Bodine	159	- Orem			Sean Mitchell	174	- Uintah
	Blake Rollins	159	- Uintah			Trace Simpson	174	- Woods Cross
T-35th		160	- Box Elder		3rd		178	- Tooele
	Kyler Brooksby Kyle McMullin	160 160	<ul> <li>Sky View</li> <li>Springville</li> </ul>	T-7.		Derek Hutchinson Tanner Skousen	178 181	- Timpanogos - Lehi
	Kyle McMullin Kelby McMullin	160	- Springville	T-7.		Payton Hails	181	- Leni - Woods Cross
	Richie Connolly	160	- East			Zac Johnson	184	- Woods Cross
1-5500	Refile Connony	100	LUSI		, 111	Luc joinison	10-1	1100u3 GI 033



## **Golf - Boys 5A**

### 2009 Boys 5A Golf Championship Valley View Golf Course - Layton, Utah

#### Team Scores

1st	Syracuse	579
2nd	Lone Peak	592
3rd	Fremont	609
4th	Cottonwood	615
5th	Layton	623
6th	Davis	636
7th	Brighton	637
8th	Skyline	640
9th	Viewmont	647
10th	Murray	661
11th	Riverton	665

#### **Individual Scores**

Medalist	Brandon Kida	138	- Layton	1 Hole Sudden Death Playoff				
2nd	Colton Ogden	138	- Svracuse			Matt Rigby	164	- Brighton
3rd	Patrick Fishburn	139	- Fremont	:	T-36th	Ethan Tew	164	- Viewmont
T-4th	Garrett Fotu	144	- Lone Pea	ak	T-39th	Mason Ellison	165	- Davis
T-4th	Tanner Tregeagle	144	- Cottonw	ood	T-39th	Nick Anderson	165	- Skyline
T-6th	Devon Purser	146	- Syracuse	2	T-41st	Caleb Cowdin	166	- Fremont
T-6th	Jonathan Thomas	146	- Syracuse	2	T-41st	Jacob Pehrson	166	- Davis
T-6th	Joe Parkinson	146	- Lone Pea	ak	T-41st	Jake Rush	166	- Murray
9th	Nic Booth	147	- Copper I	Hills	T-44th	Tanner Eldridge	167	- Cottonwood
10th	Kenny You	149	- Alta		T-44th	Eric North	167	- Viewmont
11th	Jacob Fotu	150	- Lone Pea	ak	T-44th	Ryan Hartley	167	- Riverton
T-12th	Colton Dallimore	152	- Syracuse	9	T-47th	Ryan Mower	168	- Fremont
T-12th	Braxton Barber	152	- Lone Pea	ak	T-47th	Kade Wilmarth	168	- Viewmont
T-12th	Travis Norseth	152	- Skyline		T-47th	Sam Kitchen	168	- Viewmont
T-15th	Brian White	153	- Davis		50th	Taylor Pizza	169	- Brighton
T-15th	Jaden Jackson	153	- Skyline		T-51st	Max Metcalf	170	- Cottonwood
T-17th	Adam Ostler	154	- Cottonw	ood	T-51st	Alex Tolman	170	- Layton
T-17th	Taylor Deamer	154	- Davis		T-51st	Zach Smith	170	- Layton
T-17th	Kyler Deardon	154	- Northrid	lge	T-51st	Jordan Colehan	170	- Viewmont
T-20th	Spencer Barber	155	- Syracuse	9	T-51st	Luke Leadbetter	170	- Murray
T-20th	Andy Sluder	155	- Cottonw	ood	T-56th	Steve Lindsey	172	- Davis
T-22nd	Ryan Sarlo	156	- Fremont	:	T-56th	Sam Sorter	172	- Murray
T-22nd	Jake Price	156	- Murray		T-56th	Tallon Schick	172	- Riverton
T-24th	Brennan Coburn	157	- Layton		59th	Oliver Ostler	173	- Skyline
T-24th	Andrew Poulson	157	- Brighton	1 I	T-60th	Austin Coburn	174	- Layton
T-24th	Gibson Johnson	157	- Viewmo			Davis Hepworth	174	- Davis
T-27th	Nate Wunderli	158	- Brighton		T-60th	Jared Lancaster	174	- Skyline
T-27th	Zach Harris	158	- Pleasant		T-60th	Austin Pierce	174	- Riverton
T-29th	Cody Wass	160	- Fremont		64th	Zach Larsen	176	- Riverton
T-29th	Matt Johansen	160	- Brighton		T-65th	Cameron Howe	177	- Cottonwood
	Tanner Lacey	162	- Lone Pea		T-65th		177	- Riverton
	Alex Stulce	162	- Lone Pea		67th	Cody Bassett	180	- Brighton
	Alex Herzog	162	- Fremont		68th		181	- Skyline
	Victor Gonzales	162	- Riverton			Alex Howbuck	182	- Murray
35th T 26th	Carson Stevenson	163	- Layton		1-69th	John Poulson	182	- Murray
1-30th	A.J. Dugger	164	- Syracuse	;				-



# Golf - Girls 1A/2A

### 2010 Girls 1A/2A Golf Championship

May 11, 2010 Oquirrh Hills Golf Course - Tooele, Utah *Modified Stableford Scoring (Points)* 

#### **Team Scores**

St. Joseph	196
South Summit	171
Christian Heritage	137
Grand County	135
Beaver	130
Rowland Hall	127
Green River	114
Panguitch	103
San Juan	83
	South Summit Christian Heritage Grand County Beaver Rowland Hall Green River Panguitch

#### **Individual Scores**

Medalist	Lexi Smith	72	- St. Joseph
2nd	Shelby VanCott	67	- South Summit
3rd	Ciera Archuleta	65	- St. Joseph
4th	Taylor Jensen	59	- St. Joseph
5th	Emillie Volk	57	- Christian Heritage
T-6th	Jessican Pyatt	56	- Grand County
T-6th	Bailey Arnold	56	- Christian Heritage
T-6th	Sydnee Gomez	56	- Intermountain Christian
9th	Teresa Chamberlain	54	- South Summit
T-10th	Kim Frandsen	52	- Beaver
T-10th	Breanne Bateman	52	- Panguitch
T-12th	Stephanie Schott	50	- Rowland Hall
T-12th	Acacia Young	50	- Beaver
T-12th	Ashley Stubbs	50	- South Summit
15th	Kyleene Johnson	48	- Rowland Hall
16th	Brittany Bastian	46	- Green River
17th	Janalee Atwood	42	- Grand County
18th	Jesse Yesenko	38	- Layton Christian
T-19th	Shalece Guerrero	37	- Grand County
T-19th	Caitlyn Vetere	37	- Green River
21st	Shannon Trout	36	- St. Joseph
T-22nd	Mariah Richardson	35	- Grand County
T-22nd	Jaylee Breinholt	35	- Panguitch
24th	Flatted Bacy	34	- San Juan
25th	Tracy Engleman	31	- Green River
26th	Julie Butler	30	- Monticello



# **Golf - Girls 3A**

### 2010 Girls 3A Golf Championship

#### Meadow Brook Golf Course - Taylorsville, Utah

Modified Stableford Scoring System (Points)

#### **Team Scores**

1st	Desert Hills	237
2nd	Park City	226
3rd	Carbon	205
4th	Judge Memorial	200
5th	Morgan	199
6th	Bear River	191
T-7th	Ben Lomond	185
T-7th	Richfield	185
9th	Cedar	184
10th	Hurricane	180
11th	Delta	170
12th	Juan Diego	165
13th	Wasatch	161
14th	North Sanpete	137
15th	Union	133

#### **Individual Scores**

#### Medalist Sami Crouch 93 - Park City - Wasatch 2nd Hannah Folks - Desert Hills 83 T-31st Abby Greene 58 3rd Alli Nakamura - Judge Memorial T-34th Myranda Goring 57 - Bear River 82 T-4th Sarah Folks 79 - Desert Hills T-34th Lexy Wright 57 - Judge Memorial T-36th 79 56 - Delta T-4th Megan Woodward - Morgan **Danielle Riding** T-4th **Brook Bliss** 79 - Richfield T-36th Taylor Kearsley 56 - Delta 75 7th Ashley Kraft - Desert Hills T-36th Carly Jorgensen 56 - Richfield 8th Tesia Swaydan 74 - Desert Hills 39th **Emily Searle** 55 - Union 9th Mandee Miler 73 - Ben Lomond T-40th Melisa Fairchild 53 - Morgan 10th Kelcy Otani 72 - Carbon T-40th Maurissa Weight 53 - Wasatch 11th Lani LeBaron 69 - Hurricane T-42nd Jessica Johnson 52 - Hurricane Rachael Vanderberg T-12th - Carbon T-42nd - Juan Diego Lexi Gagon 68 52 T-12th - Juan Diego - North Sanpete Angela Petterson 68 T-44th Annie Johnson 51 T-12th E.J. Elliot 68 - Park City T-44th Paislee Painter 51 15th **Baylee Bice** 67 - Morgan T-46th Sammi Beck 50 - Richfield **Keshley Rhodes** - Bear River - Wasatch 16th 66 T-46th McKenzie Banner 50 T-17th Audra Eaguinto 65 - Carbon T-48th Heather Houghton 49 - Ben Lomond 65 - Park City Tana Henrie 49 - Delta T-17th Cierra Perry T-48th T-17th Swazie Holdaway 65 T-50th Stephanie Cluff 45 - Hurricane T-20th T-50th Sammy Pugsley 64 - Bear River Mikeila Davis 45 - Juan Diego T-20th Courtnie Duncan - Cedar 52nd Kallie McCulloh - North Sanpete 64 44 22nd Brianna Barfus 63 Ben Lomond T-53rd Emily Ballantyme 42 - Morgan 23rd Shelby Wilson - Carbon T-53rd Raberta Garlic - North Sanpete 62 42 T-24th Nikki Prom - Bear River *T-55th* Kimber Cox 41 - Cedar 61 T-24th - Cedar T-55th 41 - Judge Memorial Taylor Davis 61 Olivia Start T-24th Sarah Ann Nakamura 61 - Judge Memorial T-55th Maddie Gogan 41 - Wasatch T-24th Abby Cohers 61 - Park City 58th **Bailey Thompson** 40 - Richfield T-28th Alex Van Seoyk 59 - Cedar 59th Alicia Berget 36 - Juan Diego T-28th **Courtney Adamson** 59 - Hurricane 60th Maleena Miller 32 Ben Lomond T-28th Iodi Sorensen 59 61st Heidi Shelly 31 North Sanpete -T-31st McKenzie Kunz 58 62nd 20 - Delta Krystin Anderson Union 58 63rd Ali Ross 14 T-31st Alexis Benson - Union Union



# **Golf - Girls 4A**

### 2010 Girls 4A Golf Championship

#### Davis Park Golf Course - Fruit Heights, Utah

Modified Stableford Scoring System (Points)

#### <u>Team Scores</u>

1st	Ogden	232
T-2nd	Spanish Fork	209
T-2nd	Sky View	209
4th	Bonneville	206
5th	Snow Canyon	205
6th	Dixie	201
7th	Highland	197
8th	Stansbury	194
9th	Orem	193
10th	Timpanogos	185
11th	Tooele	181
T-12th	Timpview	177
T-12th	Uintah	177
14th	Springville	157
15th	Maple Mountain	152
16th	Provo	133
17th	Olympus	129

#### **Individual Scores**

Medalist	Nicole Thomas	85	- Dixie	_			
T-2nd	Monica Yeates	83	- Timpanogos	T-15th	Jacque Trujillo	69	- Tooele
T-2nd	Courtney Smith	83	- Ogden	T-15th	Kaylee Gillette	69	- Stansbury
T-4th	Lea Garner	80	- Bonneville	T-18th	Ashlee Henderson	67	- Sky View
T-4th	Karlie Abplanalp	80	- Spanish Fork	T-18th	Jennica Larsen	67	- Sky View
T-4th	Myken Jensen	80	- Ogden	T-18th	Bailey Callahal	67	- Pine View
T-4th	Kristie Jensen	80	- Box Elder	T-21st	Allison Boyer	66	- Bonneville
8th	Jasmine Candland	79	- Pine View	T-21st	Kaitlynn Hanberg	66	- Uintah
9th	Aubry Coop	78	- Snow Canyon	T-21st	Kelsi Jensen	66	- Springville
10th	Shantell Spackman	75	- Sky View	T-21st	Jenna McRory	66	- Box Elder
11th	Madeleine Kmetzsch	72	- Highland	T-25th	Caitlin Croft	65	- Highland
T-12th	Stina Nyhus	71	- Orem	T-25th	Lauren Okutsu	65	- Olympus
T-12th	Mady Whitehead	71	- Timpview	27th	Sarah Henderson	64	- Snow Canyon
14th	Britni Munter	70	- Spanish Fork	28th	Emily Maher	64	- Lehi
T-15th	Mary Bischoff	69	- Ogden				



# **Golf - Girls 5**A

### 2010 Girls 5A Golf Championship

### Glendale Golf Course - Salt Lake City, Utah

Modified Stableford Scoring System (Points)

#### **Team Scores**

1st	Bingham	243
2nd	Fremont	237
3rd	Skyline	234
4th	Brighton	233
5th	Layton	228
6th	Weber	224
7th	Alta	221
8th	Davis	219
9th	Copper Hills	199
T-10th	American Fork	198
T-10th	Murray	198
T-12th	Lone Peak	196
T-12th	Syracuse	196
14th	Taylorsville	186
15th	West	167
16th	Hunter	164

#### Individual Scores Medalist Sirene Blair

#### 95 - Bingham

			8				
2nd	Nicole Gaddie	89	- Skyline	T-14th	Measha Meier	77	- Murray
3rd	Tara Green	88	- Weber	T-16th	Cobair Collinsworth	76	- Brighton
T-4th	Allie Cluff	86	- Fremont	T-16th	Erin Barker	76	- Weber
T-4th	Carly Oldroyd	86	- Davis	T-18th	Hailey Peterson	74	- Alta
6th	Haley Dunn	83	- Layton	T-18th	Kandis King	74	- Lone Peak
T-7th	Katie Felt	80	- Skyline	T-20th	Markie Grondel	73	- Fremont
T-7th	Heather Mathison	80	- Brighton	T-20th	Ashley Muir	73	- Layton
T-7th	Hannah Herman	80	- Alta	22nd	Morgan Langren	72	- Brighton
T-10th	Nyomy Obcemea	79	- Northridge	23rd	Melissa Hadfield	72	- Layton
T-10th	Megan Terry	79	- Bingham	24th	Kathleena Anderson	72	- Syracuse
T-12th	Sadie Craner	78	- Fremont	25th	Sarah Christensen	69	- Bingham
T-12th	Brooke Slade	78	- Taylorsville	26th	Jessica Cruse	69	- Copper Hills
T-14th	Kiki Collinsworth	77	- Brighton	27th	Lydia Peterson	69	- American Fork



## Soccer - Boys 2A

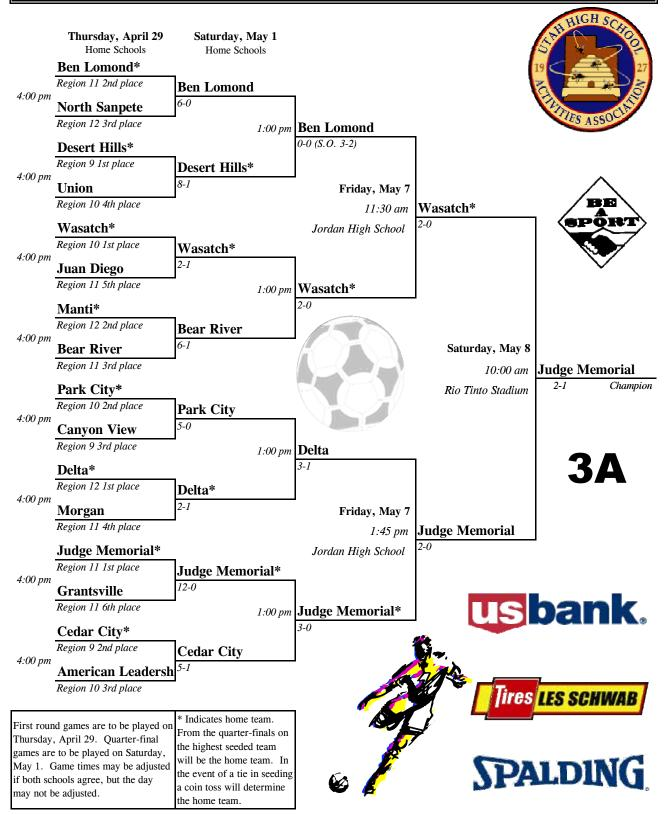
### 2010 2A Boys' Soccer State Championships





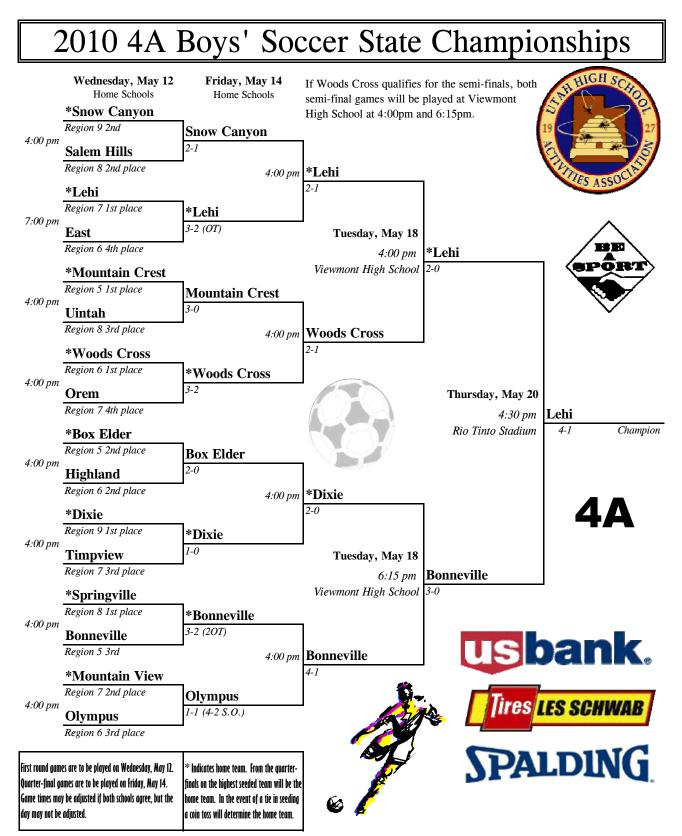
## Soccer - Boys 3A

### 2010 3A Boys' Soccer State Championships





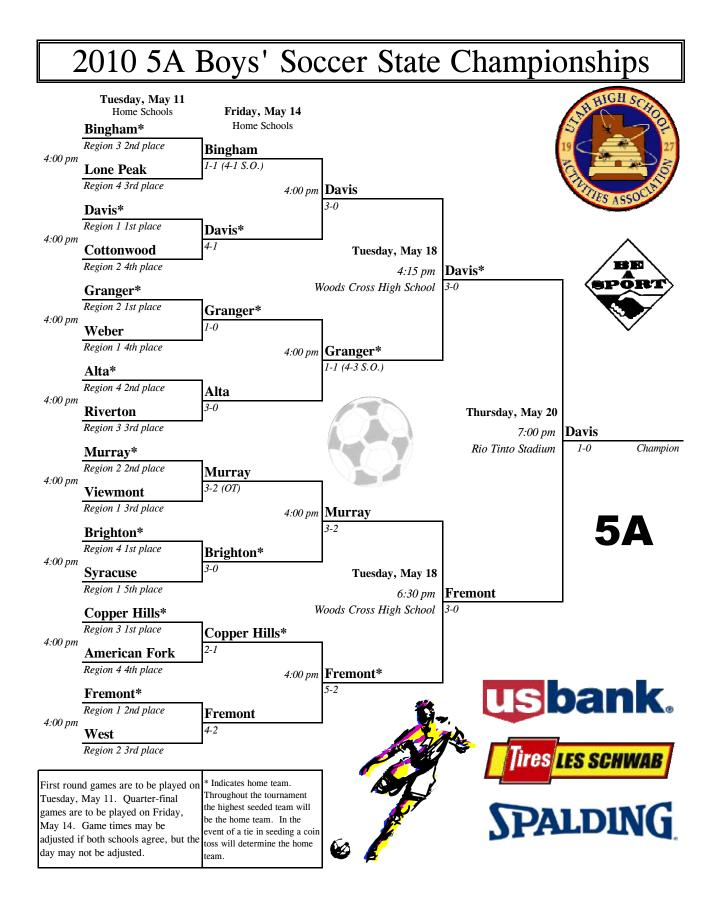
# Soccer - Boys 4A



\*\*Note: Either Region 9 #2 or Region 5 #4 will qualify but not both. For Region 9 #2 to qualify, that school must finish no lower than 3rd place in the Region among all teams both 3A and 4A. If Region 9 #2 places 2nd they will host the first round game; if they place 3rd they will play at Region 8 #1.



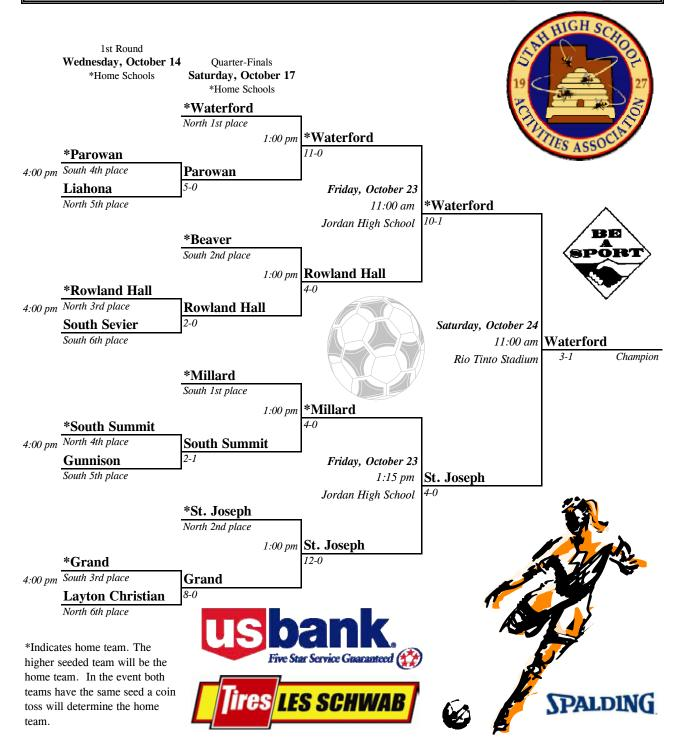
## Soccer - Boys 5A





## **Soccer - Girls 2A**

### 2009 2A Girls' Soccer State Championships





# Soccer - Girls 3A

### 2009 3A Girls' Soccer State Championships





# Soccer - Girls 4A

## 2009 4A Girls' Soccer State Championships





# **Soccer - Girls 5A**

## 2009 5A Girls' Soccer State Championships





# Softball - 2A

### 2010 2A State Softball Championships

	Thursday	-			т		@ Spanish For	
	Games	s 1-16				295 West Volur	nteer Drive, Spa	nish Fork
	Beaver	*			Friday, May 7			
1	Region 13 #3	12 noon F1	Beaver		Games 17-28		Saturday, May 8	
'	Monticello		12-11				Games 29-31	
	Region 15 #3		6:00 pm F1	game 13	South Summit *	_		
	South Summit	*			<i>13-3</i>			
2	Region 14 #1	2:00 pm F1	South Summit				HIGH	SCO
2	Kanab						AN CO	SCHOO
	Region 13 #5		-		game 21	Grand	S M	
	Millard	*	_		2:00 pm F2	1-0	10 -	27
3	Region 13 #2	12 noon F2	Millard				19	
0	Rowland Hall		<i>19-5</i>					* 3
	Region 14 #5		6:00 pm F2	game 14	Grand			
	Grand	*			15-0		VITIES AS	CLE
4	Region 15 #2	2:00 pm F2	Grand				128 AS	50
7	Altamont							
	Region 14 #4					<i>game 27</i>	Grand	_
	Duchesne	*	-			6:00 pm F3	3-2	
5	Region 14 #3	12 noon F3	Parowan		-			
Ū	Parowan		<i>18-2</i>					2A
	Region 13 #4		6:00 pm F3	game 15	San Juan *			
	San Juan	*			13-0			
6	Region 15 #1	2:00 pm F3	San Juan		-			
	Milford		l					
	Region 13 #6	*			<i>game 22</i>	San Juan	<i>game 30</i>	
	Enterprise	<u> </u>	[		2:00 pm F3	3-1	12:15 pm F3	Grand
7	Region 13 #1	12 noon F4	Enterprise				Sat., May 8	Champion
	Gunnison Region 15 #5		7-6	10	Enternuise			3-2
	North Summit	*	6:00 pm F4	game 16	Enterprise			
	Region 14 #2		North Summit		13-3	San Juan		Game 31, if
8	South Sevier	2:00 pm F4			J		1	necessary, will
	Region 15 #4		1	South Summit				be played 15
	i logi en 10 m i	North Sumn *		Courreamine	1	game 29		minutes after the
	Monticello	11:00 am F1 17	Monticello	game 25	South Summit	10:00 am F3	South Summit	conclusion of
	4:00 pm F1	Monticello	5-2	4:00 pm F1	6-0	Sat., May 8	7-5	game 30.
9	Kanab	18-3	game 23	Monticello		,		•
		Parowan *	2:00 pm F1	15-3			COL ST	
	Rowland Hall	11:00 am F2 ; 18			game 28	South Summit		
10	4:00 pm F2	Altamont	8-5		6:00 pm F4	10-2		S 🎔
10	Altamont	12-6	•	Enterprise				
		Millard *			]			
	Duchesne	11:00 am F3 - 19	Millard	game 26	Enterprise			
11	4:00 pm F3	Duchesne	5-3	4:00 pm F4	11-7	-		
,,	Milford	11-1	game 24	Millard				
		Beaver *	2:00 pm F4	4-1				
	Gunnison	11:00 am F4	South Sevier				Tirocure	OUUUAD
12	4:00 pm F4	South Sevier	4-3		usb	ank.	Tires LES S	CHWAB
-	South Sevier	9-5						
	Home teams are	e pre-determined b	y seed for games	s 1-16. For game	es 17-22 home		$(\mathbf{S})$	
					am the least during			
		(beginning with Ga team if both team	,			254	<b>YLDIV</b>	
	actonnine nume		S Have ule Sallle	Joou (yames 9-	io, or have been	TR	UE TO THE GAME	

the tournament (beginning with Game #17) will be the home team. A coin toss will determine home team if both teams have the same seed (games 9-16) or have been the home team an equal number of times (games 23-31).



# Softball - 3A

### 2010 3A State Softball Championships

	Saturda	ay, May 8			May 8 @ Reg	ion Sites / Ma	- ay 13-15 @ Valle	y Complex
	Games 1-12	2 Region Sites	Thursday	y, May 13				
<b>—</b>	Grantsville	*	Games	\$ 13-20	Friday,	May 14		
# 6	Region 11 #2	10:00am	Grantsville		Games	21-28	Saturday, May 15	
5	Juab						Games 29-31	
egi	Region 12 #3		4:00 pm F1	game 13	Grantsville *			
of Region	Canyon View	*		-	3-0	]		
	Region 9 #1	12:00 noon	Canyon View				I HIG	H SCHO
S	ALA						AN C	
_	Region 10 #4				game 21	Grantsville	X	72
#	Union	*	1		12 noon F1	6-4	19 -	27
	3 Region 10 #1	10:00am	Union					
Region	Judge Region 11 #5		4.00 mm 52		Union			S S
Re	Manti	*	4:00 pm F2	game 14	Union 9-2	J		
5	<i>Region 12 #2</i>	12:00 noon	Manti		9-2		TIES	ISSOCIA
Site of	Juan Diego	12.00110011						
	Region 11 #3		1			game 27	Bear River	
#1	Wasatch	*				4:30 pm F1	9-7	1
2	5 Region 10 #2	10:00am	Wasatch			,		
0 I	Desert Hills							
Reg	Region 9 #3		4:00 pm F3	game 15	North Sanpete *	_		JA
Site of Region	North Sanpete				5-0			
e (	6 Region 12 #1	12:00 noon	North Sanpete					
S	Morgan Region 11 #4		l			D D'	00	
Σ.	Bear River	*			<i>game 22</i> 12 noon F4	Bear River 8-1	game 30 12:15 pm F1	Bear River
÷.	7 Region 11 #1	10:00am	Bear River		1211001174	0-1	Sat., May 15	Champion
	Emery	10.00am	Deartave				Cal., May 10	8-1
egio	Region 12 #4		4:00 pm F4	game 16	Bear River			
L L	Cedar	*	,	0	14-4	4		Game 31, if
Site of Region	3 Region 9 #2	12:00 noon	Cedar			Grantsville		necessary, will be
Sit	Carbon							played 15 minutes
	Region 10 #3			Union	-			after the
		Cedar *				game 29		conclusion of game
	Juab		Cedar	<i>game 25</i>	Union	10:00 am F1	North Sanpete	30.
9	9 <i>2:00pm</i> ALA	ALA	3-2	<i>2:15 pm F2</i> Wasatch	9-0	Sat., May 15	3-1	
	ALA	Wasatch *		11-8				
	Judge	6:00 pm F3 18		11-0	game 28	North Sanpete		
10	<u>v</u>	Juan Diego	5-2	I	4:30 pm F4	<i>9-5</i>		
	Juan Diego	Ŭ		North Sanpete	, ,			
		Manti *	_		]			
	Desert Hills	6:00 pm F2 19		game 26	North Sanpete			
1	/	Desert Hills	2-0	2:15 pm F4	4-3			<b>1</b>
	Morgan		game 24	Manti				
	Emory	Canyon Vie*	12 noon F3	5-0		_		
4	Emery	6:00 pm F1 20	Emery 5-3		usba	ank	Tires LES	COMMAD .
12	2 2:00pm Carbon	Emery	0-0					SUNWAD
		l 	ad fan name a did	C				
		e-determined by se After that, the team					<u> </u>	
tou	urnament (beginni	ng with Game #17	) will be the home	team. A coin tos	ss will determine	SP	ALDI	NG
ho		eams have the sam		-16) or have bee	n the home team		TRUE TO THE GAME	

home team if both teams have the same seed (games 9-16) or have been the home team an equal number of times (games 23-31).



# Softball - 4A

## 2010 4A State Softball Championships

	Tuesday, May <sup>2</sup>	11	Thursday, M	ay 13	May 11&13	3 Home Sites &	May 18-20 @ Va	alley Complex
	Games 1-8 Hor	meSites	Games 9-16	HomeSites		Valley Softball	Complex, 5135	So. 2700 W.
	Mountain Crest	*			Tue, May 18	-	•	
1	Region 5 #3	4:00pm	Springville		Games 17-18	Wed, May 19		
	Springville		15-5			Games 19-28	Thu, May 20	
	Region 8 #2		4:00pm	game 13	Lehi *		Games 29-31	
	Lehi	*	,	0	1-0	1		
2	Region 7 #1	4:00pm	Lehi	*			110	HCC
	Bountiful		2-1		Wed., May 19		HIM	" SCH
	Region 6 #4				game 21	Lehi	No.	H SCHOO
	Bonneville	*			1:00 pm F4	7-1		
3	Region 5 #1	4:00pm	Uintah		· · · · ·		19 🤇 🧫	27
	Uintah		1-0	Friday, May 1	4		· · · · · · · · · · · · · · · · · · ·	
	Region 8 #3		4:00pm		Olympus			
	Olympus	*	,	U	8-4		2	
4	Region 6 #1	4:00pm	Olympus	*			TES A	SSOCIAL
	Westlake		9-1			Wed., May 19		
	Region 7 #4					game 27	Tooele	
	Box Elder	*				7:45 pm F4	3-0	
5	Region 5 #2	4:00pm	Tooele					
	Tooele Th	, May 13	8-3	Friday, May 1	4			ΛΛ
	Region 6 #2		4:00pm		Tooele *			48
	Snow Canyon	*	· ·	Ū	4-1			
6	Region 9 #1	4:00pm	Snow Canyon	*				
	Mountain View		6-1		Wed, May 19			
	Region 7 #3		•		game 22	Tooele	game 30	
	Spanish Fork	*			3:15 pm F4	8-0	5:00 pm F4	Tooele
7	Region 8 #1	3:30pm	Spanish Fork	*			Thu., May 20	Champion
	Sky View		12-2					9-8
	Region 5 #4		3:30pm	game 16	Spanish Fork			
	Timpanogos	*			12-5			Game 31, if
	Region 7 #2	4:00pm	Woods Cross			Lehi	_	necessary, will
	Woods Cross		4-1					be played 15
	Region 6 #3			Olympus	1			minutes after the
		oods Cros*				game 29		conclusion of
	Mountain Cre 12				Bountiful	2:45 pm F4	Spanish Fork	game 30.
9		ountiful	Wed, May 19	5:30 pm F3	2-0	Thu., May 20	2-0	gaine ee.
	Bountiful 7-	-	game 23	Bountiful				-
		ow Canyc*	1:00 pm F3	6-1	Wed., May 19		C C	2
		2 noon F4			game 28	Spanish Fork		
10	· · · ·	onneville	1-0		7:45 pm F3	5-0		
	Westlake			Spanish Fork	1			
		ntah *			0			
		: <b>30am F3</b> = 19		game 26	Spanish Fork			
11	· · ·	x Elder	Wed, May 19	5:30 pm F4	9-4			
	Mountain View	ninenville *	<i>game 24</i>	Springville	l		e.	
		ringville *	<i>3:15 pm F3</i>	7-0				
10		<b>:30am F4</b> ∍20	· · ·			and	Tires LES	COUWAD
12	4:00pm Sk Timpanogos	y View	1-0		usb	all.		CHWAD
	Home teams are pre			-			(S)	
	team is pre-determine the tournament (beg				•			
	determine home tea		,			NPA	LDIN	
	the home team an e	equal number o	f times (games 2	3-31).		TRU	E TO THE GAME	



# Softball - 5A

## 2010 5A State Softball Championships

	Tuesday, May		Thursday, M		May 11&13		May 18-20 @ Va	
	Games 1-8 H	omeSites	Games 9-16	HomeSites		Valley Softball	Complex, 5135	So. 2700 W.
	Copper Hills	*			Tue, May 18			
1	Region 3 #2	4:00pm	Brighton		Games 17-18	Wed, May 19		
	Brighton		<i>18-3</i>			Games 19-28	Thu, May 20	
	Region 4 #3		4:00pm	game 13	Roy *		Games 29-31	
	Roy	*			3-0		-	
2	Region 1 #1	4:00pm	Roy	*			HIG	SCHOO
	Cottonwood		14-0		Wed., May 19		SHIC	10
	Region 2 #4				<i>game 21</i>	Roy	S M	
	Murray	*	_		1:00 pm F1	2-0		
3	Region 2 #1	3:00pm	Fremont				19	27
	Fremont		4-2				×	
	Region 1 #4		4:00pm	game 14	Taylorsville			
	Pleasant Grove	*			6-4		1417	SSOCIAL
4	Region 4 #2	4:00pm	Taylorsville	*			TES A	SSOC
	Taylorsville		7-3		_			
	Region 3 #3		-			<i>game 27</i>	Roy	
	Skyline	*				7:45 pm F1	4-2	
5	Region 2 #2	4:00pm	Syracuse			Wed., May 19		
	Syracuse	/	8-6		1	, , ,		
	Region 1 #3		4:00pm	game 15	Lone Peak *			<b>5</b> A
	Lone Peak	*		3	3-2			
6	Region 4 #1	4:00pm	Lone Peak	*	· _			
Ũ	Davis	neopin	16-2		Wed, May 19			
	Region 1 #5		10 2		game 22	Bingham	game 30	
	Bingham	*			3:15 pm F1	3-0	5:00 pm F1	Bingham
7	Region 3 #1	4:00pm	Bingham	*	0.10 pint 1	00	Thu., May 20	Champion
'	Alta	4.00pm	10-0		1		Thu., May 20	6-0, 2-1
	Region 4 #4		4:00pm	game 16	Bingham			0-0, 2-1
	Viewmont	*	4.00pm	yanne i u	4-0	1		
0	Region 1 #2	1.000000	Viewmont		4-0	Bingham		Game 31, if
0	Hunter	4:00pm	2-0		J	Dirigilari	1	necessary, will
	Region 2 #3		2-0	Tayloravillo				be played 15
	-	√iewmont *		Taylorsville	1	aama 20		minutes after the
	_	12 noon F1 ⇒17		nomo 05	Taylorsville	<i>game 29</i> 2:45 pm F1	Pinchom	conclusion of
~			Copper Hills 8-4	game 25 <b>5:30 pm F1</b>	2-1		Bingham	game 30.
9		Copper Hills 10-0	-	-	2-1	Thu., May 20	2-0	
			<i>game 23</i> 1:00 pm  F2	Syracuse 3-2	1			•
	Murray	Syracuse * 12 noon F2 ⇒ 18		J-2	game 28	Fremont	C C	R
10			3yracuse 1-0	J		<i>3-2</i>		
10	· · · · ·	Murray	1-0	Laws Deals	7:45 pm F2	5-2		
	Pleasant Grove			Lone Peak	Wed., May 19			
	_	Fremont *	I		<b>F</b>			
	Skyline	<b>11:30am F1</b> ÷ 19		game 26	Fremont			
11	–	Davis	5-4	5:30 pm F2	4-0			
	Davis	<b>.</b>	game 24	Fremont				
		Brighton *	3:15 pm F2	3-1				
	Alta	11:30am F2 : 20					Tirecure	COULUMD
12	· · -	Hunter	4-2		usb		ires LES S	CHWAB
	Hunter							
	Home teams are	pre-determined b	y seed for game	s 1-16. For game	es 17-22 home			
					am the least during		S	
	the tournament (b	0 0	,					
	determine home t the home team ar				io) or have been	324	<b>LUU</b>	<b>V</b>
	the nome team al		a antes (gantes z			TR	UE TO THE GAME	



# Swimming - 3A

3A State Championships - 2/5/2010 to 2/6/2010 Utah 3A State Swimming Championships 2009-2010

Place	Women - Team Scores School	Points	Pla	Men - Team Scores ce School	Points
1.	Judge Memorial Catholic HS	380	1.	Park City High School	339
2.	Park City High School	372	2.	Wasatch High School	320
з.	Wasatch High School	275	3.	Juan Diego Catholic High Schoo	251
4.	Desert Hills High School	256	4.	Judge Memorial Catholic HS	240
5.	Cedar City High School	205	5.	Desert Hills High School	219
6.	Juan Diego Catholic High Schoo	146	6.	Cedar City High School	180
7.	Rowland Hall	133	7.	Canyonview High School	117
8.	Richfield High School Wildcats	93	8.	Bear River High School	94
9.	Canyonview High School	79	9.	Ben Lomond	92.
10.	Bear River High School	53	10.	North Summit	79.
11.	North Summit	44	11.	Delta High School	45
12.	Waterford High School	26	11.	Rowland Hall	45
12.	Carbon High School	26	13.	Grantsville High School	35
14.	Ben Lomond	22	14.	Intermountain Christian School	31
15.	Intermountain Christian School	18	15.	Oakley School	23
16.	Grantsville High School	16	16.	Carbon High School	22
16.	Delta High School	16	17.	Waterford High School	13
18.	Emery High School	4	18.	Richfield High School Wildcats	12
18.	Oakley School	4	19.	Hurricane High School	6
			20.	Emery High School	4



# Swimming - 4A

Utah High School 4A State Championships - 2/5/2010 to 2/6/2010 Utah State 4A Swimming Championships 2009-2010

Place	Women - Team Scores e School	Points Pl	Men - Team Scores lace School	Points
1.	Logan High School	300.5	1. Mountain Crest High School	333
2.	Olympus High School	200 2	<ol> <li>Springville High School</li> </ol>	308
3.	Timpview High School	192 3	<ol> <li>Box Elder High School</li> </ol>	167
4.	Springville High School	187 4	4. Lehi High School	154
5.	Sky View	176 5	5. Snow Canyon High School	148
6.	East High School Leopards	163 (	6. Tooele High School	141
7.	Mountain Crest High School	130	7. Bountiful High School	127
8.	Orem High School Tigers	122 8	8. Sky View	121
9.	Lehi High School	112.5 9	9. Orem High School Tigers	112
10.	Woods Cross High Swim Team	110 10	0. Ogden High School	84
11.	Spanish Fork High School	98 11	1. Olympus High School	81
12.	Highland High School	74 12	2. Highland High School	76
13.	Snow Canyon High School	70 13	3. Spanish Fork High School	70
14.	Dixie High School	65 14	4. Provo High School	66
15.	PineView High School	56 15	5. Logan High School	41
16.	Tooele High School	34 16	6. Timpview High School	37
17.	Mountain View High School	32 1	7. Woods Cross High Swim Team	32
18.	Ogden High School	16 18	8. PineView High School	26
19.	Stansbury High School	13 19	9. Mountain View High School	22
20.	Bountiful High School	11 20	0. East High School Leopards	12
21.	Box Elder High School	6 21	1. West Lake High School	5
22.	Maple Mountain High School	2 22	<ol> <li>Dixie High School</li> </ol>	3

# Swimming - 5A

Utah High School 5A State Championships - 2/12/2010 to 2/13/2010 Utah State 5A Swimming Championships 2009-2010

Plac	Women - Team Scores e School	Points	Pla	Men - Team Scores ce School	Points
1.	Brighton High School	366	1.	Brighton High School	349
2.	Alta High School	249	2.	American Fork High School	218
3.	Lone Peak High School	243	3.	Bingham High School	191.
4.	Skyline High School	227	4.	Skyline High School	177
5.	Bingham High School	188	5.	Hunter High School	167
6.	American Fork High School	157	6.	Alta High School	154
7.	Murray High School	146	7.	Murray High School	153
8.	Kearns High School	139	8.	Kearns High School	134
9.	Viewmont High School	83	9.	Davis High School	115
10.	Cottonwood High School	75	10.	Cottonwood High School	100
11.	Layton High School	65	11.	Weber High School	98
12.	Hunter High School	50	12.	Lone Peak High School	80
13.	Cyprus High School	43	13.	Viewmont High School	74
14.	Riverton High School	38	14.	West Jordan High School	36.
15.	Copper Hills High School	35	15.	Pleasant Grove High School	31
16.	Pleasant Grove High School	30	16.	Riverton High School	28
17.	West High School	20	17.	Layton High School	24
18.	Weber High School	6	18.	Syracuse High School	21
19.	West Jordan High School	4	19.	Jordan High School	9
19.	Syracuse High School	4	20.	Fremont High School	8

## **Tennis - Boys**

# 2010 Boys Tennis State Champions 2A Rowland Hall 3A Desert Hills 4A Highland 5A Brighton



# **Tennis - Girls**

# 2010 Girls Tennis State Champions 2A Waterford 3A Desert Hills 4A Orem 5A Skyline



## Track & Field - 1A

### 2010 Utah UHSAA State Track & Field Championships

Clarence Robison Track - BYU Provo, UT May 14, 2010

#### **Boy's 1A Team Scores**

After 16 Events

Place	Team	Score
1.	Rich HS	105
2.	Duchesne HS	63
3.	Milford HS	62
3.	Panguitch HS	62
5.	Piute HS	60
6.	Wasatch Academy	59
7.	St. Joseph CHS	44
8.	Monticello HS	37
9.	Tabiona HS	26
10.	Altamont HS	24
11.	Wendover HS	20
12.	Monument Valley HS	10
12.	Wayne HS	10
12.	Navajo Mountain HS	10
15.	Manila HS	8
16.	Whitehorse HS	7
16.	Dugway HS	7
18.	Escalante HS	4
18.	West Desert HS	4
20.	Green River HS	1
20.	Valley HS	1

### **Girl's 1A Team Scores**

#### After 16 Events Place Team Score 1. St. Joseph CHS 101 2. Duchesne HS 78 3. Piute HS 63 4. Monticello HS 61 5. Panguitch HS 53 6. Rich HS 50 7. Dugway HS 42 8. Milford HS 40 9. Altamont HS 37 10. Bryce Valley HS 23 11. Green River HS 22 11. Manila HS 22 13. Meridian School 10 14. Wendover HS 8 15. Tabiona HS 4 15. Escalante HS 4 17. Monument Valley HS 3 18. Wasatch Academy 2 19. Wayne HS 1



## Track & Field - 2A

### 2010 Utah UHSAA State Track & Field Championships

Clarence Robison Track - BYU Provo, UT May 14, 2010

#### **Boy's 2A Team Scores**

#### After 16 Events

Place	Team	Score
1.	Parowan HS	107
2.	North Summit HS	102
3.	San Juan HS	97
4.	South Sevier HS	91
5.	Grand County HS	67
6.	Kanab HS	51
7.	Enterprise HS	34
8.	Millard HS	33
9.	North Sevier HS	26
10.	South Summit HS	23
11.	Layton Christian Acade	14
12.	Beaver HS	12

### Girl's 2A Team Scores

#### After 16 Events Place Team Score 1. North Summit HS 149 2. Parowan HS 90 3. San Juan HS 80 4. Enterprise HS 73 5. North Sevier HS 58 6. Kanab HS 57 7. Millard HS 29 8. Grand County HS 25 9. South Sevier HS 24 10. Beaver HS 16 11. Gunnison Valley HS 10 12. Layton Christian Academy 6 13. Cross Creek HS 5



## Track & Field - 3A

### 2010 Utah UHSAA State Track & Field Championships

Clarence Robison Track - BYU Provo, UT May 14, 2010

#### **Boy's 3A Team Scores**

After 16 Events

Team	Score
Hurricane HS	95
Cedar HS	80
Judge Memorial CHS	64
Canyon View HS	53
Desert Hills HS	47
Delta HS	44
Park City HS	42
Morgan HS	41
Ben Lomond HS	35
Juab HS	33
Carbon HS	27
Bear River HS	19
Wasatch HS	18
Richfield HS	15
North Sanpete HS	5
Manti HS	3
Juan Diego CHS	2
	Hurricane HSCedar HSJudge Memorial CHSJudge Memorial CHSCanyon View HSDesert Hills HSDelta HSPark City HSMorgan HSBen Lomond HSJuab HSCarbon HSBear River HSWasatch HSRichfield HSNorth Sanpete HSManti HS

### Girl's 3A Team Scores

After 16 Events		
Place	Team	Score
1.	Park City HS	105
2.	Cedar HS	81
3.	Bear River HS	62
4.	Delta HS	59
5.	Hurricane HS	57
6.	Morgan HS	35.5
7.	Juan Diego CHS	30
8.	Judge Memorial CHS	28
9.	Manti HS	27
10.	North Sanpete HS	21
11.	Desert Hills HS	20.5
12.	Wasatch HS	20
13.	Carbon HS	18
13.	Grantsville HS	18
15.	Canyon View HS	17
16.	Ben Lomond HS	10
17.	Union HS	7
18.	Richfield HS	5
19.	Emery HS	3



## Track & Field - 4A

### 2010 Utah UHSAA State Track & Field Championships

Clarence Robison Track - BYU Provo, UT May 14, 2010

#### **Boy's 4A Team Scores**

#### After 16 Events

Place	Team	Score
1.	Orem HS	83
2.	Box Elder HS	69
3.	Maple Mountain HS	64
4.	Timpview HS	42
5.	Bountiful HS	41
6.	Sky View HS	40
7.	Westlake HS	31
8.	Bonneville HS	28
9.	Mountain View HS	27
10.	Woods Cross HS	21
11.	Pineview HS	18
11.	Logan HS	18
13.	Timpanogos HS	17
14.	Springville HS	15
14.	East HS	15
16.	Snow Canyon HS	14
17.	Mountain Crest HS	12
18.	Dixie HS	10
18.	Stansbury HS	10
20.	Lehi HS	9
21.	Tooele HS	7
22.	Olympus HS	6
22.	Provo HS	6
22.	Spanish Fork HS	6
25.	Uintah HS	5
26.	Ogden HS	4
27.	Salem Hills HS	3
27.	Highland HS	3

### **Girl's 4A Team Scores**

#### After 16 Events

Place	Team	Score
1.	Sky View HS	77
2.	Springville HS	73
3.	Ogden HS	67
4.	Mountain View HS	58.5
5.	Tooele HS	40
6.	Box Elder HS	37.5
7.	Mountain Crest HS	36
8.	Bountiful HS	33
9.	Orem HS	30
10.	Dixie HS	26
11.	Salem Hills HS	25
12.	Logan HS	21
13.	Spanish Fork HS	17
14.	Timpanogos HS	14
15.	East HS	12
16.	Timpview HS	11
17.	Woods Cross HS	10
17.	Snow Canyon HS	10
19.	Maple Mountain HS	7
20.	Lehi HS	6
21.	Bonneville HS	5
21.	Uintah HS	5
23.	Payson HS	2



## Track & Field - 5A

### 2010 Utah UHSAA State Track & Field Championships

Clarence Robison Track - BYU Provo, UT May 14, 2010

#### **Boy's 5A Team Scores**

After 16 Events

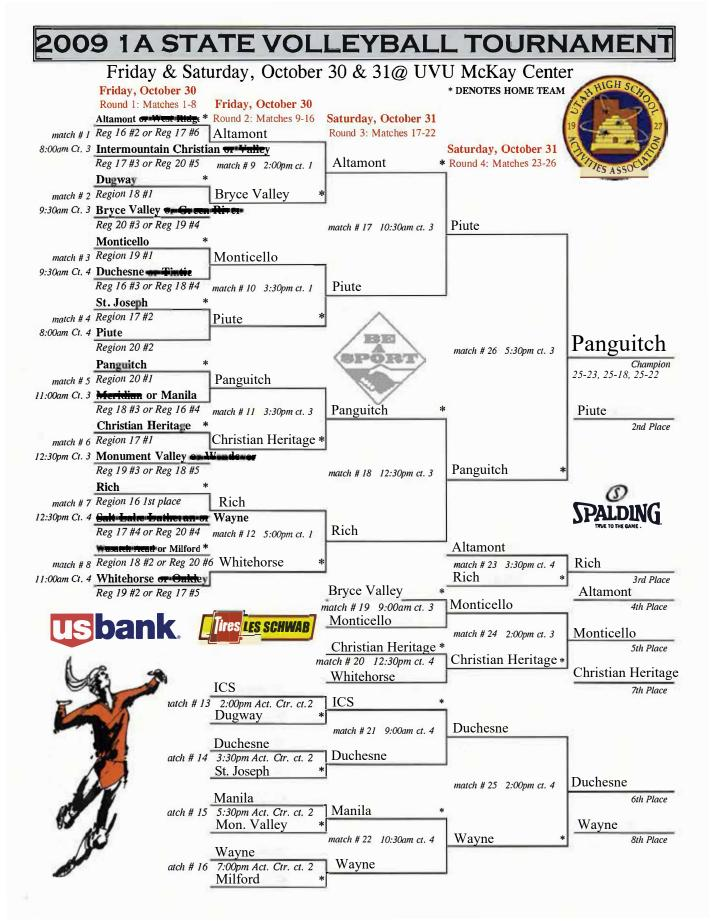
Place	Team	Score
1.	Riverton HS	84
2.	Davis HS	82.5
3.	Pleasant Grove HS	76
4.	Syracuse HS	69
5.	American Fork HS	51
6.	Copper Hills HS	49
7.	Alta HS	39.5
8.	West Jordan HS	39
9.	Bingham HS	23
10.	Fremont HS	19
11.	Lone Peak HS	16
11.	Hillcrest HS	16
13.	Cottonwood HS	15
13.	Northridge HS	15
15.	Skyline HS	14
16.	Cyprus HS	7
17.	West HS	6
17.	Jordan HS	6
17.	Kearns HS	6
17.	Brighton HS	6
17.	Roy HS	6
22.	Hunter HS	5
22.	Weber HS	5
24.	Layton HS	4
25.	Viewmont HS	2
25.	Murray HS	2

### Girl's 5A Team Scores

Place	After 16 Events <b>Team</b>	Score
1.	Riverton HS	126.5
2.	Davis HS	73
3.	Brighton HS	60
4.	Viewmont HS	52
5.	Syracuse HS	45
6.	Weber HS	36
7.	Lone Peak HS	31
8.	American Fork HS	30.333
9.	Northridge HS	24
10.	Hillcrest HS	25.5
11.	Copper Hills HS	20
12.	Roy HS	19.333
13.	Bingham HS	18.333
14.	Alta HS	18
15.	West HS	11
16.	Layton HS	9
17.	Pleasant Grove HS	8
18.	Skyline HS	7
19.	West Jordan HS	6
20.	Fremont HS	3
21.	Clearfield HS	2

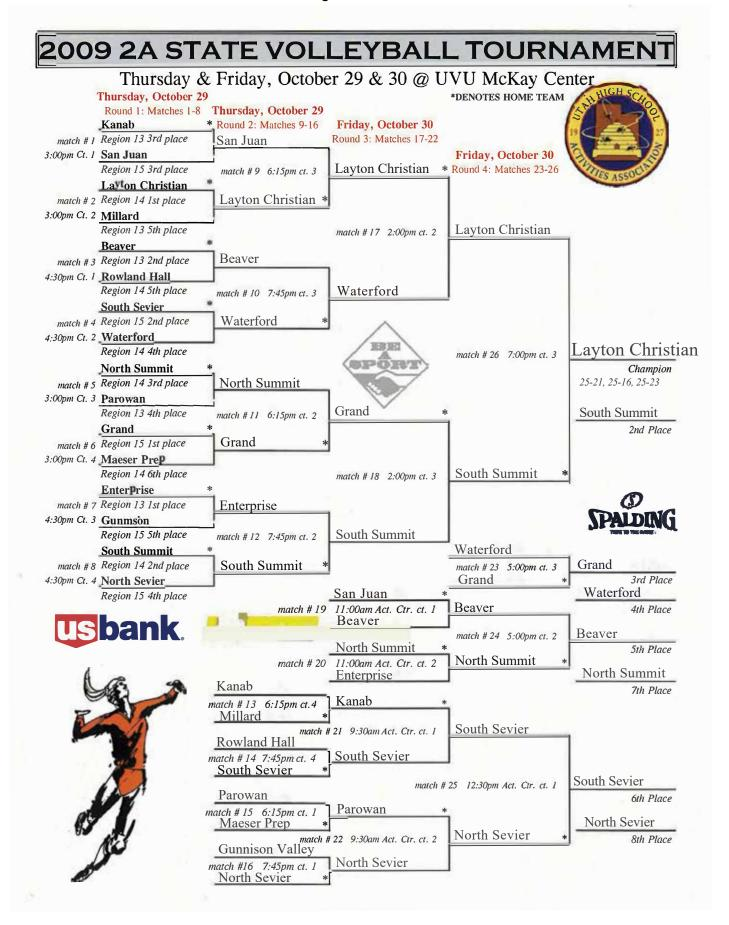


# Volleyball - 1A



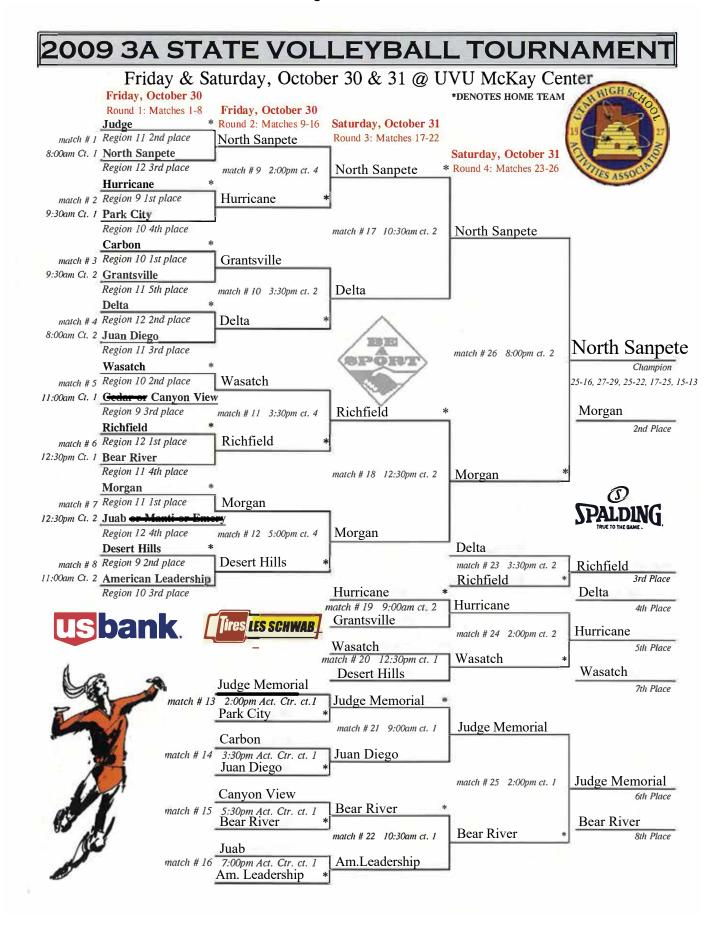


## Volleyball - 2A



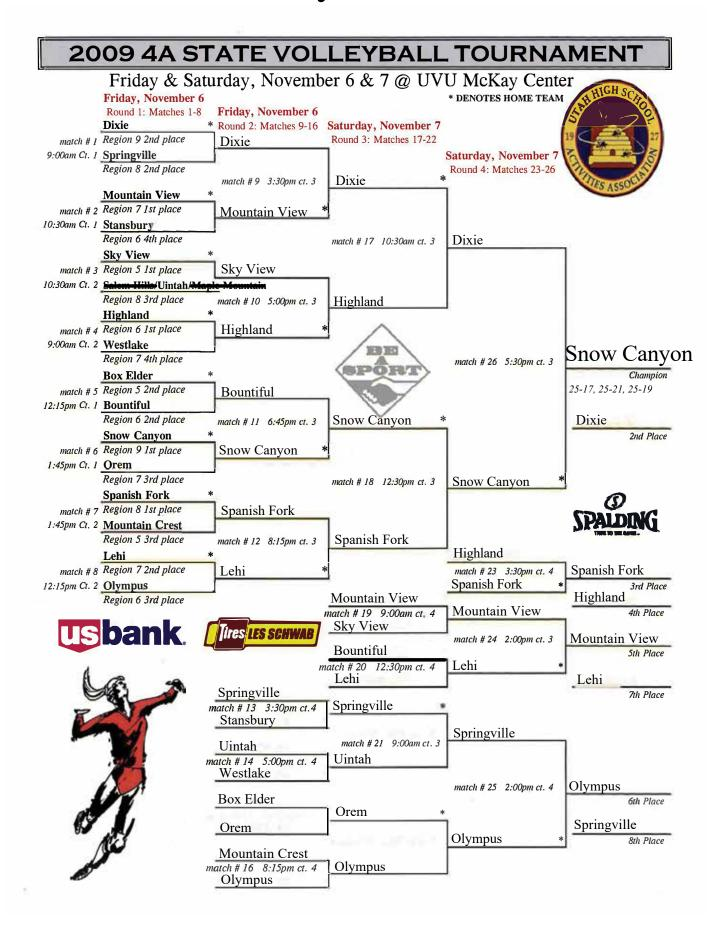


## Volleyball - 3A



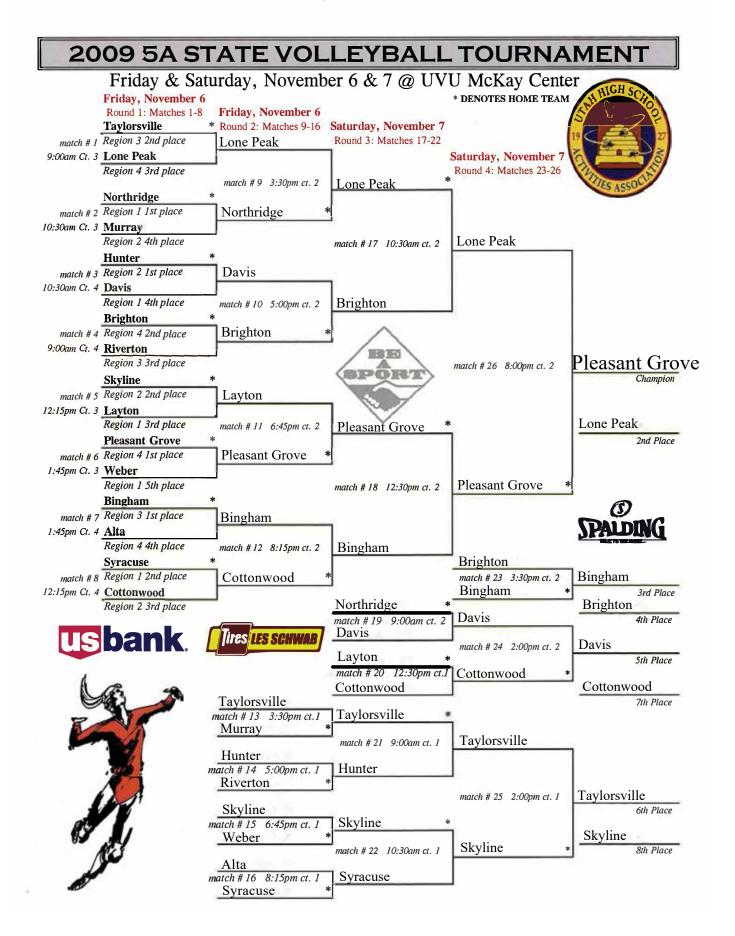


## Volleyball - 4A





## Volleyball - 5A





## Wrestling

### **1A**

1. Altamont	223
2. Monticello	169
3. Rich	115

### **3**A

1. Delta	163.5
2. Wasatch	93
3. Morgan	88.5
4. Hurricane	67
5. Canyon View	65
6. Carbon	51.5
7. Desert Hills	43.5
8. Juab	42.5
9. Bear River	40
10. Cedar	38.5

#### **3A WRESTLING**

Team scores 1, Delta 163.5; 2, Wasatch, 93; 3, Morgan 88.5; 4, Hurricane 67: 5, Canyon View 65; 6, Carbon 51.5; 7, Desert Hills 43.5; 8, Juab 42.5; 9, Bear River 40; 10, Cedar 38.5.

Individual Semifinal Placers 103 – Gerritt Bradley, Wasatch vs. Lynn Manwaring, Hurricane; Colton Walker, Morgan vs. Michael Reeves, CV. 112 – Bryce Jackman, Carbon vs. Brandon Wootstenhulme, PC; Morgan Sweat, Wasatch vs. Draw Milk Huricane Drew Mills, Hurricane. 119 – Riley Eccles, Morgan vs. Barton Oison, Manti; Jordan Prince, Hurricane vs. Taggart Harris, Delta. 125, – Eduardo Patino, Morgan vs. Tanner Linton, Juab; Jake Fassold, Wasatch vs. Cody Hone, Cedar. 130 – Wyatt Martinez, Carbon vs. Justus Minardi, PC; Cormich Breshears, Morgan vs. Jace Abbott, Delta. 135 – Anthony Small, Union vs. Dane Nielsen, Delta; Tanner Sweat, Wasatch vs. Derek Peterson, Delta. 140 - Cole Hunt, Carbon vs. Zach Prince, Hurricane; Cort Jensen, Emery vs... Christian Hatch, Delta. 145 – Ryan Petersen, Delta vs. Tyler Mair, Wasatch; Billy Daniels, Union vs. Justin Penn, Delta. 152 – Matthew Gallen, Morgan vs. Brayden Edwards, Delta; Dustin Fowkes, Juab vs. Jared Watts, NS. 160 – Taylor Skinner, BR vs. Jalen Weaver, DH: Randon Prochnow, Morgan vs... Brendan Dit, Induktor Platanton, mulgan vas. prenosni Willoughty, Delta. 171 – Zach Boden, BL vs. Andrew Weber, CV; Jaxon Singleton, Delta vs. Jackson Nelson, Delta. 189 – Kaleb Moritz, Wasatch vs. Michael Schena, Delta; Casey Shafer, DH vs. Cameron Causey, CV. 215 – Tyson Kohler, Wasatch vs. Justin Loe, Delta; Jackson Lake, Morgan vs. Brian Scott, Hurricane

285 – Taylor Drennan, Morgan vs. Jake Gibbs; Stu Diomaalii, Delta vs. Daniel Nielson, Hurricane.

### **2A**

1. Millard 253.5 2. South Summit197

### **4**A

1. Payson	258.5
2. Box Elder	226.5
3. Mountain Crest	225.5
4. Maple Mountain	138
5. Uintah	129
6. Springville	69
7. Salem Hills	55.5
8. Tooele	53
9. Lehi	52
10. Olympus	49



CREDIT UNION

# Wrestling

### **5A**

1. Viewmont	164.5
2. Pleasant Grove	163.5
3. Bingham	151
4. Weber	136.5
5. Layton	128.5
6. West Jordan	109
7. Alta	88.5
8. Skyline	87.5
9. Syracuse	74
10. Davis	64

#### **5A WRESTLING**

Toam Scores 1. Viewmont 164.5; 2. Pleasant Grove, 163.5; 3. Bingham 151; 4, Weber 136.5; 5, Layton, 128.5; 5, West Jordan 109; 7, Alta 88.5; 8, Skyline 87.5; 9, Syracuse 74; 10, Davis 64.

#### Individual State Placers

103 – 1, Josh Borran, Syracuse; 2, Rani Hadda-din, Brighton; 3, Kyler Machan, WJ; 4, Brorson toung, PG; 5, Brakton Vandertöolen, Bingham; 6, Anthony Montoya, Kearns. 112 – 1, Korbin Levin, PG; 2, Ronnie Wardleigh, Fremont: 3, Cody Paraso, WJ; 4, Brayden Humperys, Layton; 5, Ken Astle, Layton; 6, Antonio Meikal, Keams, 119-1, Carson Kuhn, Atla; 2, Abraham Hernandez, Kearns; 3, Cody Goodsell, Roy, 4, Derek Jessee, Skyline; 5, Doug Hutchinson, Viewmont; Filister, Synop, J. Woog, Machaeon, Howmen, G. Tanden Apbianalp, Bingham. 125 – I. Mark Michels, Altz, Z. Brody Quintana, Laytan; 3, Brett Naylor, Davis; 4, Brendan Hulsey, Sylaouse; 5, Trent Stander, Roy; 6, Chance Robbins, PG. 130 – 1, Derek Malan, Weber; 2, Jacob Faik, WJ; 3, Lins Caedona, Layton; 4, Char Lavato, Cyprus; 5, Joe McKey, Davis; 6, Cory Hancock, UP. 135 – 1, Natle Moss, Bingham; 2, Scott Newman, AF; 3, Patrick Brock, Clearfield; 4, Zach Newman, AF; 3, Patrick Brock, Clearfield; 4, Zach Taylor, Wil; 5, Nick Ronyan, Brighton; 6, Anthony Roias, Hunter Notes, norma. 140 – 1. Brett Clapter, Skyline; 2. Cody Van Burah, Weber; 3. Spencer Brown, Cottonwood; 4. Anthony Martell, Bingham; 5. Eric Michels, Atta; 6. Devon Paraso, WI. 145 – 1, Danner Kjar, Viewmont; 2, Jayce War-nm, Weber; 3, Quinn Lobdell, Bingham; 4, Nick Papas, Taylorswille; 5, Tyler Larkin, Viewmont; 6, Pirce River; 19 Bryce Boyer, LP. 152 – 1, Mitch Rasmassen, Viewmont; 2, Jordan Schroeder, Murray; 3, Jesse Christensen, PG; 4, Quinn Nielson, PG; 5, Joey Barlow, Davis; 6, Kyle Campbell, Clearfield. 160 – Janiz Arbon, Weber; Z. Mitch McClay, Vewmont; 3, Dylan Howell, Jordan; 4, Clint Jacob, PG; 5, Cody Burns, WJ; Parker Frishknecht, Riverto Hiventon. 171 – 1. Jed Craner, Fremont: 2, Sam Jensen, Viewmont: 3, Dalin Horan, AF; 4, Mark West, Northridge; 5, Crue Kopecky, Laytor; 6, Steve Weshover, PG. 189 – 1, Derek Thomas, Laytox; 2, Garrett Battaglia, Skyline; 3, Tanner Jones, LP; 4, Austin Thompson, Viewmont; 5, Kory Sumsion, AF; 6, Tyter Birch, WJ. 215 – 1, Dustin Dennison, PG; 2, Duke Babka, Jordan; 3, Tate Wangsgaard, Viewmont; 4, Vincent Fonua, Skyline; 5, Mikas Fake, Davis; 6, Chris Bryant, Bingham.

285 – 1, Kesni Jausinga, Bingham; 2, Tyler Larsen, Synacuse; 3, Christian Baldenegro, Weber; 4, Jaren Franch, Riverton, 5, Seni Fautonuku, Bingham; 6, Landon Simonsen, Davis.

